

# **ALVA'S COLLEGE**

(Accredited by NAAC) [A Unit of Alva's Education Foundation (R.)] Sundari Ananda Alva Campus, Vidyagiri, MOODUBIDIRE - 574 227

Ph : 08258 - 236531, Fax : 08258 - 237341, Email : alvascollegemoodbidri@gmail.com, principal@alvascollege.com

Ref : ACM/AQAR/1872/2018-19

To,

The Director National Assessment & Accreditation Council Bangalore.

Dear Sir,

Sub: Annual Quality Assurance Report (AQAR) for the Academic year 2017-18.

We here by submit the Annual Quality Assurance Report(AQAR) for the academic year June-2017 to May-2018, prepared by the Internal Quality Assurance Cell (IQAC) of the college.

We assure that under the guidance of the IQAC, the college will take appropriate action to over come deficiencies and shortcomings to impart a quality education besides teaching them the skills to surmount difficulties and overcome hurdles in their life.

Thank You

Yours faithfully

DR. RAMA BHAT . P Coordinator, IQAC o - ordinator IQAC Alva's College



## The Annual Quality Assurance Report (AQAR) of the IQAC for the period 2017-2018

All NAAC accredited institutions will submit an annual self-reviewed progress report to NAAC, through its IQAC. The report is to detail the tangible results achieved in key areas, specifically identified by the institutional IQAC at the beginning of the academic year. The AQAR will detail the results of the perspective plan worked out by the IQAC. *The AQAR for the period June 1, 2017 to May 31, 2018* 

Part – A

# I. Details of the Institution

ALVA'S COLLEGE A unit of Alva's Education Foundation <sup>(R)</sup>
SUNDARI ANANDA ALVA CAMPUS
VIDYAGIRI
MOODBIDRI
KARNATAKA
574 227
principal@alvascollege.com
02858-236531
Dr. Kurian
08258-236531
+919740668967

Name of the IQAC Co-ordinator:	Dr. Rama Bha	t P.		
Mobile:	+9194802283	91		
IQAC e-mail address:	IQAC@alvasco	ollege.com		
1.3 NAAC Track ID (For ex. MHCO	GN 18879) w	ww.alvascollege	.com	
1.4 NAAC Executive Committee No. (For Example EC/32/A&A/143 da	uted 3-5-2004.		ege.com/college/ac	qar
This EC no. is available in the rig of your institution's Accreditation				

1.5 Website address:

asco

Web-link of the AQAR:

Htpp://alvascollege.com/college/aqar

1.6 Accreditation Details

Sl. No.	Cycle	Grade	CGPA	Year of Accreditation	Validity Period
1	1 <sup>st</sup> Cycle	В	2.52	2012-13	14/09/2017
2	2 <sup>nd</sup> Cycle				
3	3 <sup>rd</sup> Cycle				
4	4 <sup>th</sup> Cycle				

1.7 Date of Establishment of IQAC :

DD/MM/YYYY

15/10/2012

1.8 AQAR for the year

2017-2018

1.9 Details of the previous year's AQAR submitted to NAAC after the latest Assessment and Accreditation by NAAC

- i. AQAR 18-09-2014 ii. AQAR 29-07-2015 iii. AQAR 31-07-2016
- iv. AQAR 29-07-2017

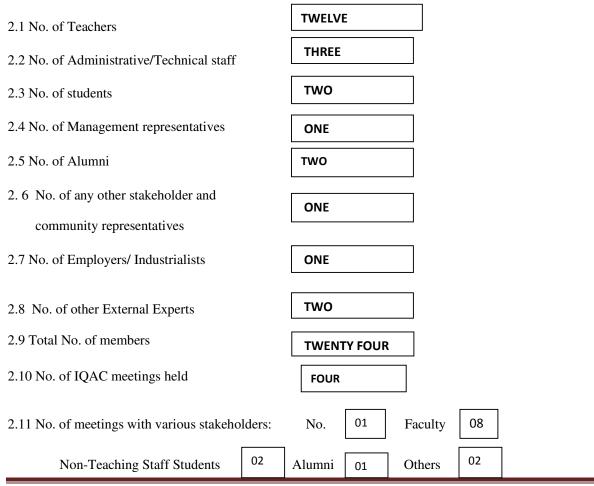
#### 1.10 Institutional Status

University	State 🗸 Central 🗌 Deemed 🦳 Private 🦳
Affiliated College	Yes 🗸 No 🗌
Constituent College	Yes No
Autonomous college of UGC	Yes No
Regulatory Agency approved I	nstitution Yes No
Type of Institution Co-educ	ation $$ Men $$ Women $$
Urban	$\square$ Rural $$ Tribal
Financial Status Grant	in-aid $\Box$ UGC 2(f) $$ UGC 12B $\Box$
Grant-ir	-aid + Self Financing Totally Self-financing
1.11 Type of Faculty/Programme	
Arts $$ Science	e $$ Commerce $$ Law $PEI (Phys Edu) $
TEI (Edu) Enginee	ring $\square$ Health Science $\square$ Management $\checkmark$
Others (Specify)	BVA, BHS, BFND and Social Work
1.12 Name of the Affiliating Univ	ersity (for the Colleges) MANGALORE UNIVERSITY

1.13 Special status conferred by Central/ State Government-- UGC/CSIR/DST/DBT/ICMR etc

Autonomy by State/Central Govt. / Univers	ity _	
University with Potential for Excellence	-	UGC-CPE -
DST Star Scheme	-	UGC-CE -
UGC-Special Assistance Programme	-	DST-FIST -
UGC-Innovative PG programmes	-	Any other ( <i>Specify</i> ) -
UGC-COP Programmes	-	

# 2. IQAC Composition and Activities



Revised Guidelines of IQAC and submission of AQAR

2.12 Has IQAC rec	weived any funding from UGC during the year? Yes $\square$ No $$					
If yes, n	nention the amount					
2.13 Seminars and	Conferences (only quality related)					
(i) No. of Ser	ninars/Conferences/ Workshops/Symposia organized by the IQAC					
Total Nos	Total Nos.    32    International    1    National    1    State    2    Institution Level    28					
(ii) Themes Recent Vistas in Science and Technology in Relevance to Biological Sciences, Waste management and challange, Media buzz, Skill development programs (HR skills and soft skills), Psychiatric, Nutrition, Social issues, GD, IPR						
2.14 Significant A	ctivities and contributions made by IQAC					
Visited al	the departments to verify the department's activities and suggestions are given					
Resear	ch ● Publication ● Extension ● Collaboration ●Student projects ● Add on					

2.15 Plan of Action by IQAC/Outcome

courses • Student Internships • Consultancy

The plan of action chalked out by the IQAC in the beginning of the year towards quality enhancement and the outcome achieved by the end of the year 2017-18

Plan of Action	Achievements
<ul> <li>Under Graduate course</li> <li>Department-wise guest lecture.</li> <li>Formation of new committees for the Academic and Other college bodies.</li> </ul>	<ul> <li>Organised in all streams(53)</li> <li>New Committees were formed for academic work &amp; various function cells are constituted (community orientation cell)</li> </ul>
• Bridge courses and orientation programmes for the freshers.	• Conducted in all the streams in the beginning of the semester
• Forum activities and certificate courses are included in the regular time table.	• Regularly activities organised Monday 3- 5PM and Saturday 12.30-1.30PM
<ul> <li>Slow learners coaching classes.</li> </ul>	• Conducted with time table & coordinators
• Special attention to advance learner students, cultural and sports adopted students.	• Conducted & Provided additional reading materials and information
• Regular interaction between parents,	Periodically conducted

<ul> <li>teachers and wardens for improving students' performance.</li> <li>Semester-wise feedback from students by the management.</li> <li>Maintenance of students profile register.</li> <li>Faculty-wise parent-teacher meeting once in a year.</li> <li>Regular communication and follow up of the students absence to the parents through SMS.</li> <li>Industrial/institution visit/ tour/ internship/industrial interface for the practical exposure.</li> <li>Old age Home and NGO Visits</li> <li>Regular Placement training on: a) Aptitude Test b) Soft Skills.</li> <li>Regular coaching classes for CA-</li> </ul>	<ul> <li>Collected &amp; analysed by Deans once in semester</li> <li>Maintained by class advisors</li> <li>Conducted once in a year. There will be regular interaction between parents and academic advisors</li> <li>Regularly communicated by academic advisors</li> <li>Conducted faculty wise &amp; Department wise (20). Internship for science students made compulsory.</li> <li>Conducted by BA and Management(HRD Department 09)</li> <li>Conducted</li> <li>Conducted</li> </ul>
<ul> <li>Regular coaching classes for CA<sup>2</sup> CPT, CA-IPCC, CS- Foundation and Executive, IBPS. Civil Service Examinations.</li> <li>Initiation of JAM Coaching Classes for the B.Sc. students.</li> <li>Faculty-wise Research committee.</li> <li>Organising intercollegiate and interclass competitions.</li> <li>Conducting extension activities and consultancy programmes.</li> <li>Business English Communication (BEC) programme in association with Cambridge University.</li> </ul>	<ul> <li>Continued with addition of "Of SC coaching</li> <li>Initiated.</li> <li>Organised the committees. In Science project presentation competition in science day celebration. Other faculties research presentation were made.</li> <li>Conducted 14 inter class and three intercollegiate</li> <li>Conducted consultancy (4) and extension activities (28)</li> <li>Conducted English speaking course and English skill development programme</li> </ul>

	Post Graduate course		Post Graduate T
1.	Bridge course and orientation programs.	1.	Conducted in all c
2.	ICT based teaching learning method well as class seminar.	2.	Initiated Google cl computer Science
3.	Classes on relevant subjects to nearby Govt schools/ adopted school children's by PG students. Selected PG students to UG students (outreach program).	3.	Conducted by Eng departments & in f - faculty programm
4.	Study materials – test books, e – books, e – journals and journals, CDs and other on line materials.	4.	Downloaded & Ma department.
5.	Compulsory minor research projects to depts., staff members and students leading to minimum one publication in research journal.	5.	Few Department in
6.	Seed money allotment to students from the management to encourage research activities.	6.	_
7.	Minimum two certificate courses per student including teaching methodology during 2 years.	7.	Followed in all de
8.	UGC – NET/ SLET, GATE exam coaching, Olympiad coaching, training for facing interviews and placements.	8.	Conducted by scie placement cell
9.	Compulsory 4 Guest lecture, one workshop/ seminar in a year by each department, English dept monthly.	9.	Followed as per th
10.	Compulsory extension activities/awareness programs by each dept in rural areas by adopting a village.	10.	Seven Departmen
11.	Strengthening collaborative activity with industry, institutions or local NGO's either national or international level for R & D.	11.	Initiated
12.	Compulsory consultancy programs by each dept and to generate funds as a part of corpus fund for self sustainability.	12.	Initiated by MCJ a

# **Farget achieved**

- courses.
- class rooms by M.Sc. course.
- glish, maths, chemistry few departments student mes were organised.
- Anintained in the
- initiated

- lept excluding TM
- ience department &
- he schedule
- nt initiated

and Biotechnology

13. Placement for research Ph.D. & job in relevant field.	13. Department wise made.
14. Upgradation of two PG depts. to research centres.	<ul><li>14. University recommended &amp; sent to the state government for final approval.</li><li>(Chemistry &amp; Social work)</li></ul>
<ol> <li>Interdisciplinary and multidisciplinary research work and upgradation for exchange programs.</li> </ol>	15. Initiated by Chemistry & BT department
16. Institute/industrial visit/field visit/study tour	16. All the departments organised as in their academic plan.
* Attach the Academic Calendar of the year	as Annexure.
Whather the $\Delta O \Delta P$ was placed in statutory bo	

2.15 Whether the AQAR was placed in statutory body	Yes No
Management Syndicate	Any other body
Descrite the details of the setion taken	

Provide the details of the action taken

Suggested to strengthen internal administrative mechanism
Suggested for Student cantered teaching learning activity by bringing together cocurricular and extra-curricular aspects
Suggested to motivate the students to achieve with their skills and guide them to pursue higher education

Part – B

# Criterion – I

# I. Curricular Aspects

Level of the Programme	Number of existing Programmes	Number of programmes added during the year	Number of self-financing programmes	Number of value added / Career Oriented programmes
PhD	01		01	
PG	20		20	
UG	26		26	
PG Diploma	01		01	
Advanced Diploma				
Diploma				
Certificate	21		21	

1.1 Details about Academic Programmes

Others			
Total	69	69	
T . 1' ' 1'			
Interdisciplinary			
Innovative			

1.2 (i) Flexibility of the Curriculum: CBCS/Core/Elective option / Open options (ii) Pattern of programmes:

Pattern	Number of programmes
Semester	25 UG + 20 PG
Trimester	-
Annual	02

1.3 Feedback from stakeholders* (On all aspects)	Alumni	$\checkmark$ Parents $\checkmark$ Employers $\checkmark$ Students $\checkmark$
Mode of feedback :	Online	Manual V Co-operating schools (for PEI)

\*Please provide an analysis of the feedback in the Annexure

1.4 Whether there is any revision/update of regulation or syllabi, if yes, mention their salient aspects.

Since the college is an affiliated College to Mangalore University it has no right to update the syllabi.

1.5 Any new Department/Centre introduced during the year. If yes, give details.

--

# Criterion – II

# 2. Teaching, Learning and Evaluation

2.1 Total No. of permanent faculty (UG+PG)

y 169+87=258 88+56 61+21 19+11 -		Total	Asst. Professors	Associate Professors	Professors	Others
	у	169+87=258	88+56	61+21	19+11	-

07+24

2.2 No. of permanent faculty with Ph.D.

2.3 No. of Faculty Positions Recruited (R) and Vacant (V) during the year

Asst.		Associa	ite	Professors		Others		Total			
Professo	rs	Profess	ors								
R	V	R	V	R	V	R	V	R	V		
38+18	NIL	-	NIL	-	NIL	NIL	NIL	56	NIL		

2.4 No. of Guest and Visiting faculty and Temporary faculty	02	NIL	NIL
---	----	-----	-----

2.5 Faculty participation in conferences and symposia:

No. of Faculty	International level	National level	State level
Attended	14	47	20
Presented papers	13	18	03
Resource Persons		05	

2.6 Innovative processes adopted by the institution in Teaching and Learning:

2.7 Total No. of actual teaching days during this academic year

202 Days

BOS 16

2.8 Examination/ Evaluation Reforms initiated by the Institution (for example: Open Book Examination, Bar Coding, Double Valuation, Photocopy, Online Multiple Choice Questions)

Open Book Exam in few	
dept	

NIL

BOE 28

2.9 No. of faculty members involved in curriculum restructuring/revision/syllabus development

as member of Board of Study/Faculty/Curriculum Development workshop

2.10 Average percentage of attendance of student

96%
-----

Sl.No.	Course	Total no students	Distinction	Ι	II	III	Pass%
01.	B.SC	123	98	15	03	0	94.31
02.	B.COM	463	210	96	68	18	84.66
03.	BBM	95	30	16	12	08	66.47
04.	BFND	12	07	02	0	0	75.00
05.	BHS	29	20	04	03	0	93.10
06.	BCA	40	26	14	00	0	100
07.	BHRD	17	06	05	02	0	76.47
08.	BA	76	36	30	04	0	92.10
09.	BVA	05	05	0	0	0	100
10.	BSW	12	06	05	0	0	91.66

# 2.11 Course/Programme wise distribution of pass percentage: UG course

#### PG Course

Sl.No.	Course	Total no students	Distinction	Ι	Π	III	Pass%
01.	M.Sc. Chemistry	24	6	16	2		100
02.	M.Sc. Physics	16	2	14			100
03.	M.Sc. Mathematics	26	4	21	1		100
04.	M.A. English	5		4	1		100
05.	MHRD	23	10	13			100
06.	M. Com General	68	29	38	1		100
07.	M.Com IBM	21	7	14			100
08.	MCJ	14	3	10	1		100
09.	MSW	12	9	3			100
10.	M.A. Economics	14	5	7	2		100
11	M. Sc. Analytical	8	5	3			100
12	M.Sc. Organic	7	3	4			100
13	M.Sc. Psychology	6	2	4			100
14	M.Sc. Biotechnology	4	3	1			100
15	M.Sc. Applied Botany	22	19	3			100
16	M.Sc. FNS	10	8	2			100

Revised Guidelines of IQAC and submission of AQAR

17	M.Sc. Applied	4	1	3		100
18	M.Sc. Computer sci.	4	3	1		100
19	M.A.	_	_			100
	Bharathanatyam	3	3			

2.12 How does IQAC Contribute/Monitor/Evaluate the Teaching & Learning processes :

# 2.13 Initiatives undertaken towards faculty development

Faculty / Staff Development Programmes	Number of faculty benefitted
Refresher courses	NIL
UGC – Faculty Improvement Programme	NIL
HRD programmes	NIL
Orientation programmes (04)	165
Faculty exchange programme	NIL
Staff training conducted by the university	20
Staff training conducted by other institutions	NIL
Summer / Winter schools, Workshops, etc.	03
Others FDP Programme Commerce & Management	44
FDP Programme Humanities	40
FDP Programme Science	52

## 2.14 Details of Administrative and Technical staff

Category	Number of Permanent Employees	Number of Vacant Positions	Number of permanent positions filled during the Year	Number of positions filled temporarily
Administrative Staff	47+5 =52	05	NIL	
Technical Staff	03+8 = 11		NIL	

# Criterion – III

# 3. Research, Consultancy and Extension

3.1 Initiatives of the IQAC in Sensitizing/Promoting Research Climate in the institution

Orientation programmes for students & staff related to Research proposal article writing.

## 3.2 Details regarding major projects

	Completed	Ongoing	Sanctioned	Submitted
Number	-	-	-	-
Outlay in Rs. Lakhs	NIL	-	-	-

#### 3.3 Details regarding minor projects

	Completed	Ongoing	Sanctioned	Submitted
Number	-	01	-	-
Outlay in Rs. Lakhs	NIL	0.395	-	-

### 3.4 Details on research publications

	International	National	Others
Peer Review Journals	11	08	-
Non-Peer Review Journals	-	-	-
e-Journals	-	-	-
Conference proceedings	03	02	-

3.5 Details on Impact factor of publications:

Range \_

Average

٧

h-index \_

Nos. in SCOPUS

3.6 Research funds sanctioned and received from various funding agencies, industry and other organisations

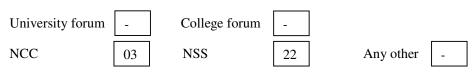
Nature of the Project	Duration Year	Name of the funding Agency	Total grant sanctioned	Received
Major projects	NIL	AEF	8.62Lakhs	
Minor Projects	NIL			
Interdisciplinary Projects	NIL			
Industry sponsored	-			
Projects sponsored by the University/ College	-			
Students research projects (other than compulsory by the University)	-			
Any other(Specify)	-			
Total	NIL		8.62 lakhs	

3.7 No. of books published i) W	vith ISBN No	· 04	Chapters in	Edited Bo	ooks							
ii) Without ISBN No 3.8 No. of University Departments receiving funds from												
UGC DPE	-SAP _	CAS		ST-FIST BT Scher	ne/funds	-						
3.9 For colleges Autor INSP		CPE CE		BT Star S ny Other	Scheme (specify)	-						
3.10 Revenue generated through	consultancy											
3.11 No. of conferences	Level	Internationa	l National	State	University	College						
	Number	01 (BT)	-	-	-	-						
organized by the Institution	Sponsoring		-	-	-	-						
	agencies	Students										
3.12 No. of faculty served as exp	erts, chairpers	sons or resource	persons									
3.13 No. of collaborations	Internat	tional N	Vational 0	9	Any other	_						
3.14 No. of linkages created duri	ng this year	-		]	L							
3.15 Total budget for research for	r current year	in lakhs:										
From Funding agency	_ From	n Management	of Universit	y/College	-	]						
Total	-											
3.16 No. of patents received this	year Ty	pe of Patent		Nu	mber							
	Natio	nal	Applied Granted		-							
	Tut	ation ol	Applied		-							
	Interr	ational —	Granted		-							
	Comr	mercialised	Applied Granted		-							
			Granicu		-							

## 3.17 No. of research awards/ recognitions received by faculty and research fellows Of the institute in the year

	Total	International	National	State	University	Dist	College		
	-	-	-	-	-	-	_		
		culty from the I 1. D. Guides	nstitution	[	04				
		s registered und	der them		08				
3.19 N	lo. of Ph	.D. awarded by	faculty fro	om the I	institution		01	(Dr. Rama Bhat)	
3.20 N	lo. of Re	esearch scholars	s receiving	the Fell	lowships (Nev	wly eni	rolled + ex	isting ones)	
	J	RF -	SRF	-	Project Fel	llows		Any other	-
3.21 N	lo. of stu	dents Participa	ted in NSS	events:	:				
					Universit	y level	1595	State level	-
					National 1	level	-	International level	-
3.22 N	lo. of st	udents participa	ated in NCC	C events	s:				
					Universit	ty level	60	State level	02
					National	level	10	International level	-
3.23 N	lo. of A	wards won in N	NSS:						
					Universit	y level	-	State level	-
					National	level	-	International level	-
3.24 N	lo. of A	wards won in N	NCC:						
					Universit	y level	-	State level	01
					National	level	-	International level	-

3.25 No. of Extension activities organized



3.26 Major Activities during the year in the sphere of extension activities and Institutional Social Responsibility

- Check dam constructions for ground water level improvement
- Blood Donation Programme

# Criterion – IV 4. Infrastructure and Learning Resources

4.1 Details of increase in infrastructure facilities:

Facilities	Existing	Newly created	Source of Fund	Total
Campus area	35 Acres	-	AEF	35 Acres
Class rooms	115	10	AEF	125
Laboratories	40	7	AEF	47
Seminar Halls	06	-	AEF	06
No. of important equipments purchased ( $\geq$ 1-0 lakh) during the current year.	-	-	-	-
Value of the equipment purchased during the year (Rs. in Lakhs)	-	15,727,002.17	AEF	15,727,002.17
Others	-	-	-	-

## 4.2 Computerization of administration and library

- Result Analysis
- Admission
- Students Database
- Students Staff Management Communication
- Daily walk in's/out of students in Library is computerised
- Housekeeping operation of library are automated
- INFINI Software Installed
- SPANEOS Software Installed

## 4.3 Library services:

	Exis	sting	Newly a	dded (2017-18)		Total
	No.	Value	No.	Value	No.	Value
Textbooks - UG	15,362		570	1,24,851.35	15932	
Textbooks - PG	5796		199	1,19,639.82	5995	1,21,209.82
Reference Books - UG			6	1942.26		1942.00
Reference Books - PG			2	1100.00		1100.00
e-books				94(CD)		
Journals - UG	9		03	32,486.00		32,486.00
Journals - PG	51		07	64,451.00		64,451.00
e-journals						
Magazines - UG	29		03	24,544.00		24,544.00
Magazines - PG	08		03	7,416.00		7,416.00
Digital databases						
CD & video – UG	398					
CD & video – PG						
Others (INFLIBINET) UG						35,400.00
Others (INFLIBINET) PG						33,400.00
DELNET - UG						12 570 00
DELNET - PG						13,570.00

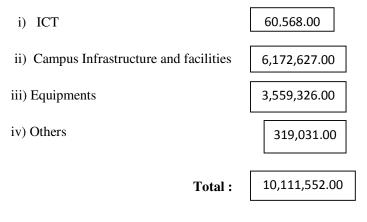
4.4 Technology up gradation (overall)

	Total Computers	Compute r Labs	Internet	Browsin g Centres	Computer Centres	Office	Depart- ments	Others
Existing	271	196	Broadband 30 Mbps	10	-	14	27	
Added	-	-	70Mbps	03	-	12	12	
Total	271	196	Broadband	10	-	26	39	

	100Mbps			

- 4.5 Computer, Internet access, training to teachers and students and any other programme for technology upgradation (Networking, e-Governance etc.)
  - Our faculties are given training for using Google Classroom by Field Experts.
  - INFINI software has been installed to send students updates to parents via SMS.
  - SPANEOS Software has been installed for ERP and LMS.
  - Tally training classes for students.
  - Training for Non- teaching staff on Word Art.
  - Animation Certificate Course for Students by BVA Department.
  - Non-teaching staff who maintain account details of the college are given hands on training about finance software.
  - Android training for students.

4.6 Amount spent on maintenance in lakhs :



# Criterion – V 5. Student Support and Progression

5.1 Contribution of IQAC in enhancing awareness about Student Support Services

- ✓ IQAC has specifically made a policy for additional courses and certificate courses.
- ✓ It has suggested to maintain discipline in the campus and hostel to create a conduce learning environment
- ✓ Adoption for meritorious students of sports and cultural and scholarships has been renewed and upgraded.
- ✓ Scholarship guidance and support
- 5.2 Efforts made by the institution for tracking the progression

Evaluation is done regularly through unit tests, internal examination, assignments. Special coaching classes were conducted

Regular monitored by the Academic Advisors and sports and cultural Coordinator

5.3 (a) Total Number of students	UG	PG	Ph. D.	Others
	3822	761	06	-
(b) No. of students outside the state	452			
(c) No. of international students	11			
Men <u>No %</u> 2128 55.67 Won	o % 09 52.56			

	Last Year				This Year							
	General	SC	ST	OBC	Physically Challenged	Total	General	SC	ST	OBC	Physically Challenged	Total
UG	529	169	111	2774	06	3483	471	171	108	3072	12	3822
PG	176	27	26	577	00	806	171	20	29	541	01	761

Demand ratio 1:1

Dropout % 3.18

5.4 Details of student support mechanism for coaching for competitive examinations (If any)

Yes, the college conducts coaching classes as an add- on courses namely CA- CPT, IPCC, CS foundation and Executive IBPS, Public service commission coaching and 18 certificate are given to students.

No. of stude	ents bene	ficiaries		292				
5.5 No. of students	s qualifie	ed in these exa	aminatio	ons				
NET		SET/SLET		GAT	те [	02	CAT	
IAS/IPS etc		State PSC		UPS	С [		Others	

5.6 Details of student counselling and career guidance

Career guidance programs are organized by the institution for the students.
 And also the College hosts a state level job fair, Alvas Pragati, every year.
 Soft skill training, resume building and group discussion

 Quantitative Aptitude Linguistic ability and interpersonal communication. Group discussion.
 Mock interview Resume building. Quantitative aptitude.
 Interview skills. Telephonic interview. Emotional quotient.

No. of students benefitted

5.7 Details of campus placement

	Off Campus		
Number of Organizations Visited	Number of Students Participated	Number of Students Placed	Number of Students Placed
15	500	197	107

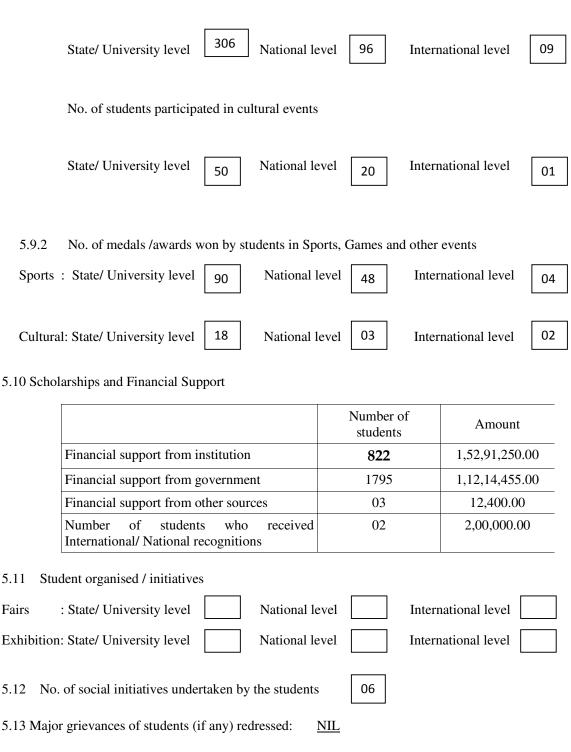
5.8 Details of gender sensitization programmes

Workshop conducted by Department of Social Work -An awareness programme "Prevention of Sexual Abuse at Workplace"

1,142

#### 5.9 Students Activities

5.9.1 No. of students participated in Sports, Games and other events



# **Criterion – VI**

# 6. Governance, Leadership and Management

6.1 State the Vision and Mission of the institution

VISION OF THE COLLEGE
"Moulding better tomorrow through educational, cultural and sports excellence"
MISSION OF THE COLLEGE
A) Creating physical and academic environment for quality education
B) Providing knowledge and need based education for employability
C) Encouraging research and scientific temperament
D) Developing cultural and sport abilities among the students
E) Working for the inclusion of deprived in education
F) Promoting human values and national integration among students

6.2 Does the Institution has a management Information System

	stitution has management information system for both academic and trative functions
a)	Administrative functions: the decision taken by the governing body is re- channelized through the administrative officer, AAO, Principal, Deans and HOD's. Each department gets information through this route in view of proper functioning
b)	Academic: the academic aspects are decided and brought to the notice of the each member of the staff through an automatic mechanism. The Principal calls the meeting of the heads of the departments through whom the information is imparted to everyone.
c)	Everything is brought within the academic structure
d)	The principal sometimes sends the information through circular letters are displays the information on the notice board meant for the staff

- 6.3 Quality improvement strategies adopted by the institution for each of the following:
  - 6.3.1 Curriculum Development

```
    Curriculum is prescribed by the University and the
college administers it to the students as per
university directions
```

- 6.3.2 Teaching and Learning
  - ✓ Increased use of Technical Teaching
  - ✓ Aids LCD
  - ✓ Field Visit: Frequency of Field visits has been increased
  - ✓ Seminars: All the departments are conducting seminars
  - ✓ Regular Assignments
  - ✓ Mini projects
  - ✓ Internships

#### 6.3.3 Examination and Evaluation

An examination committee has been formed and conducts all tests and examinations periodically
1) Class test
2) Open book test
3) Question and answer session
4) Viva- Voce

#### 6.3.4 Research and Development

\* The institution always supports the faculty for undertaking any research work by providing a special incentive, for M.Phil. Rs. 5000 and for Ph.D. Rs. 10,000 cash benefit with an additional yearly increment of Rs. 300 for M.Phil. holders and Rs. 600 for Ph. D holders

\* It also deputes the teachers to attend various symposia and seminars paying them TA, DA and registration fees.

\* It also supports teachers who present their research paper in the seminars both at state and national levels by granting OOD facility and paying them TA and DA

\* The institution arranges faculty improvement programs at the college itself. It arranges the orientation programs of three days durations for the newly appointed teachers

\* It also arranges training in communications skills for the faculty

6.3.5 Library, ICT and physical infrastructure / instrumentation

- 1. Automation of library
- 2. Adding new additions--new volumes have been added during 2013-14
- 3. Separate Ladies Hostel
- 4. Library kept open between 4.30 AM to 11.30 PM every day.
- 5. Internet facility
- 6. Well equipped labs year wise list of additions to labs
- 7. Well equipped studio
- 8. ATM
- 9. Post office
- 10. Health Centre
- 11. Canteen
- 12. Well furnished auditorium
- 13. Sports and Games Indoor and Outdoor
- 14. Transportation
- 15. Ambulance
- 6.3.6 Human Resource Management

	-					
Adı	Administration of the college is decentralized					
1)	Chairman – Principal – Deans – HODs- Faculty					
2)	SOP (Standard Operating System)					
3)	Training programmes					
4)	Evaluation – a. Teaching Learning b. administrative ( Self, students, HOD and Mgt)					

- 6.3.7 Faculty and Staff recruitment
  - ✓ The recruitment of the faculty is made through interview process; they are selected only when they prove their worth and knowledge.
  - ✓ The management retains the qualified and resourceful faculty by providing them wither hike in the salary or hike in the incentives or some more facilities
  - ✓ The management retains such faculty allocating some responsibility in the administration

6.3.8 Industry Interaction / Collaboration

\*Departments has undertaken and completed Projects of industries

\*Sending students for project work, internship, Block placement, Field work placement and summer placement.

\*Exposure visits and study tours

- \*Campus Placements
- 6.3.9 Admission of Students

All the Eligible candidates who have the eligibility prescribed by the Mangalore University

6.4 Welfare schemes for

	The institution provides the following welfare facilities:
	• Incentives for research work leading either to M.Phil. or to Ph.D.
Teaching	• The institution provides the medical facilities
	• It also announces the house rent allowances
	<ul> <li>Provident fund – the management contributes towards employee PF a/c</li> </ul>
Non teaching	Interest Free loan facility
Students - Adoption	<ul> <li>Meritorious</li> <li>Sports</li> <li>Cultural</li> <li>Physically Challenged</li> <li>Koraga Tribes</li> <li>Students from North – East</li> <li>The management provides special fees concession for students of chairman's native village –Mijar.</li> </ul>

6.5 Total corpus fund generated

2,52,32,733

Yes

No

6.6 Whether annual financial audit has been done

6.7 Whether Academic and Administrative Audit (	(AAA) has been done?
---	----------------------

Audit Type	Ex	ternal	Internal		
	Yes/No	Agency	Yes/No	Authority	
Academic	Not	Not	Yes	IQAC	
Administrative	Yes	External Expert Visit	Yes	Governing Body	

6.8 Does the University/ Autonomous College declares results within 30 days?

Not Applicable	
are made by the University/ Autor	nomous College for Examination Reforms?
For PG Programmes	Yes 🗸 No _
For UG Programmes	Yes 🗸 No -

6.10 What efforts are made by the University to promote autonomy in the affiliated/constituent colleges?



6.11 Activities and support from the Alumni Association

6.9 What efforts

✓ Many members of the association have participated in Dept, seminars as resource persons/ guest speakers in forum activities

✓ The association has assisted the institution to place students for Summer Placement, Block Placement/Internship. Field Work, Placement, Industrial visits and also for Job Placement.

6.12 Activities and support from the Parent – Teacher Association

Actively participated in all college Activities and Timely Guidance and suggestions.

- 6.13 Development programmes for support staff
  - ✓ Skill up gradation on counselling for student welfare officers.
  - ✓ Orientation and training for non teaching staff on ICT & office.

- 6.14 Initiatives taken by the institution to make the campus eco-friendly
  - 1. Well maintained garden
  - 2. Placing Dustbins
  - 3. **Re cycling of water**
  - 4. Water harvesting
  - 5. Cultivation of vegetables within the Campus
  - 6. Vermiculture

# **Criterion – VII**

# 7. Innovations and Best Practices

7.1 Innovations introduced during this academic year which have created a positive impact on the functioning of the institution. Give details.

Academic and Administrative Audit (AAA)

7.2 Provide the Action Taken Report (ATR) based on the plan of action decided upon at the beginning of the year

As planned in the beginning of the year, all the programmes are executed

7.3 Give two Best Practices of the institution (please see the format in the NAAC Self-study Manuals)

Best Practice-1: Adoption scheme for Meritorious, Sports, Cultural and other students.

Best Practice-1: "Growing Within" (Pre-Placement Training Programme)

#### \*Provide the details in annexure (annexure need to be numbered as i, ii,iii)

7.4 Contribution to environmental awareness / protection

Solar photo voltaic system has installed in the top of the PG building to generate and supply electric energy required for the campus.

Green landscaping in the campus

The Nature club, NSS, NCC, Rovers and Rangers units of the college organizes tree plantation & its maintenance programmes in and outside the campus.

Yes

7.5 Whether environmental audit was conducted?

No No

7.6 Any other relevant information the institution wishes to add. (for example SWOT Analysis)

IAS –Coaching, JAM – Coaching centre. CA - CPT, IPCC – Coaching Centre. CS – Foundation and Executive – coaching centre. Forum Activities – For personality development. Alva's Nudisiri – A State level cultural Fest. Alva's Virasat – A National Level cultural fest. Alva's Pragathi – State level campus placemen

## 8. Plans of institution for next year (2018-19)

## **Under Graduate Course**

- > Bridge Course : Department wise with syllabus for 3 days in the beginning of each semester.
- > Orientation : Stream wise once in a year in the beginning.
- > Internship presentation 3 days in the beginning of academic year.
- > FDP stream wise 01/ semester wise
- Certificate course as in the previous year continued
- ➤ ERP
- > FDP on gender equity / HR/ IPR/ library/ Google class room/ research
- ➢ Extension activity
- Consultancy department wise.
- > PTA once in a year faculty wise.
- > Workshop/ seminar/ conference training programme alumni sponsored/ from sponsorships
- Field visit/ Industrial visit/ Industry interface/ institution visit
- Minor research project by staff & Students.
- > Internship is made compulsory for all streams in all semester.
- Alumni interaction
- Skype class/ programme
- Environmental awareness programme
- Inter class Competition/ seminars
- ICT Google class rooms, Skype classes
- Compulsory student seminars and group discussion

#### **Post Graduate Course**

- > Compulsory bridge / orientation programme in all departments in the beginning of the semester
- > ICT based teaching learning method compulsory Google virtual classes
- > Compulsory curriculum plan and class plan/ lesson plan
- ≻ ERP
- > FDP on gender equity / HR/ IPR/ library/ Google class room/ research
- ➢ Out reach programmes − student − faculty programme
- ► E- learning contents E- journals, E books
- > Strengthening extension activities by initiating in all the departments to semester funds
- > Compulsory consultancy programme by all departments to generate department resources
- > Extending certificate courses relevant to job opportunity with additional practical skills
- Skype classes/Guest lecturer
- Seed money allotment to students to encourage research from other sources/ Sponsorships
- > Faculties are encouraged to apply for research grant through college research department
- > Compulsory guest lecture/ workshops/ conference through alumni support
- > Extension programme on rural areas by village/ local area adoption
- Compulsory research publication by faculties
- > Compulsory internships for all PG students during vacation
- Training to students for placement Research/ Job/ Ph.D
- Perspective plan for 2018-23

Name: Dr. Rama Bhat P.

Name: Dr. Kurian

Signature of the Coordinator, IQAC

Signature of the Chairperson, IQAC

Revised Guidelines of IQAC and submission of AQAR

# Annexure – I

# **IQAC Composition**

•	Chairperson:	Dr. Kurian	- Principal
•	Coordinator:	Dr. Rama Bhat P.	- HOD PG (Biotech.)
		<u>Name</u>	<u>DEPT</u>
1.	Teachers:	Dr. Praveen Mugali	PG (Chemistry)
		Dr. Jayadev K.	PG (Biotechnology)
		Dr. Moulya Jeevanram.	PG (MCJ)
		Dr. Rajeev C.	UG (Hindi)
		Mrs. Surekha	UG (Management)
		Mr. Umesh Shetty	UG (Commerce)
		Mrs. Ramya Rai P. D.	UG (Botany)
		Dr. P.V. Gowda	PG (Botany)
		Mrs Sandhya K. S.	UG (Political Science)
2.	Administrative/Technical Staff:	Mr. Abhinandan Ass	st. Administrative Officer
		Mr. Shantharam Kamat	h Finance Officer
		Mrs. Poornima J.	Office Superintendent
3.	Students:	Ms. Chaithra S. and Ms	s. Chaithali
4.	Management Representative:	Mr. Vivek Alva	Correspondent
5.	Alumni:	Mr. Sammilan Shetty	
		Mr. Ashok Acharya	
6.	Any Other Stakeholder and Community Representative:	Mr. Jayaram Kotian	
7.	Employers / Industrialist:	Mr. Sripathi Rao	
8.	Other External Experts:	Dr. Dhananjaya Kumble	2
		Dr. P K Vasudev, Seque	ent, Mangalore

# Annexure – II

## FEEDBACK FROM UNDERGRADUATE STUDENTS (2017-18)

## STUDENTS ON CURRICULUM

## BBM & B.A.(HRD) STUDENTS FEEDBACK

Total Respondent	Yes	`No
35	35	00
Percentage (%)	100	00

#### Question 4: Relevance of the study components

Question in these values of the standy components		
Total Respondent	Yes	`No
35	35	00
Percentage (%)	100	00

# Question 5: Satisfaction about prescribed course syllabus

Total Respondent	Yes	`No
35	35	00
Percentage (%)	100	00

#### Question 6: Job opportunities from the course

Total Respondent	Yes	`No
35	35	00
Percentage (%)	100	00

Question 7: Scheme advantageous to study the subject in depth

Total Respondent	Semester	Annual
35	29	06
Percentage (%)	83	17

Question 8: Whether Class room teaching methods Reachable?

Total Respondent	Yes	No
35	35	00
Percentage (%)	100	00

#### Question 9: Accessibility of Syllabus

Total Respondent	Accessible	Inaccessible
35	35	00
Percentage (%)	100	00

Question 10: Completion of Syllabus within stipulated duration

Total Respondent	Yes	No
35	31	04
Percentage (%)	88	12

Question 11: Necessity of add on course

Total Respondent	Yes	No
35	35	00
Percentage (%)	100	00

Question 11.1: Suggested Add on Courses

Courses	No. of Respondent	Percentage(%)
Computer Courses	28	80
Communication English	07	20

### Question 12: Overall Impression on the course

Scale	No. of Respondent	Percentage
		(%)
5	07	20
4	17	48
3	11	32
2	00	00
1	00	00
Total	35	100

## BBM & BHRD ALUMINI FEEDBACK

Question 5: Contentment with the course	e opted
---	---------

Total Respondent	Yes	`No
20	20	00
Percentage (%)	100	00

Question 6: Relevance of the study components

Total Respondent	Yes	`No
20	20	00
Percentage (%)	100	00

Question 7: Satisfaction about prescribed course syllabus

Total Respondent	Yes	`No
20	20	00
Percentage (%)	100	00

Question 8: Placement opportunities from the course

Total Respondent	Yes	`No
20	20	00
Percentage (%)	100	00

## Question 9: Necessity of the add on programmes

	1	0
Total Respondent	Yes	`No
20	20	00
Percentage (%)	100	00

## Question 9.1: Suggested Add on Courses

Courses	No. of	Percentage
	Respondent	(%)
Computer Courses	15	75
Communication English	05	25

## Question 10: Overall Impression on the course

Scale	No. of Respondent	Percentage
	-	-
		(%)
5	10	00
5	18	90
4	02	10
3	00	00
	00	00
2	00	00
1	00	00
	- *	
Total	20	100

## BBM & BHRD PARENTS FEEDBACK

Question 5: Contentment with the course opted by your son or daughter

Total Respondent	Yes	`No
20	20	00
Percentage (%)	100	00

Question 6: Does the present curriculum help in overall development of your child?

Total Respondent	Yes	`No
20	20	00
Percentage (%)	100	00

Question 7: Does the present curriculum help your child meet the global challenges?

Total Respondent	Yes	`No
20	20	00
Percentage (%)	100	00

#### Question 8: Necessity of add on course

Total Respondent	Yes	No
20	20	00
Percentage (%)	100	00

### Question 8.1: Suggested Add on Courses

Courses	No. of Respondent	Percentage(%)
Computer	00	00

Courses		
Communicative English	20	100

## Question 9: Overall Impression on the course

Scale	No. of Respondent	Percentage
		(%)
5	07	35
4	11	55
3	02	10
2	00	00
1	00	00
Total	20	100

## B.Com STUDENTS FEEDBACK

#### Question 3: Contentment with the course opted

C		
Total Respondent	Yes	`No
276	264	96
Percentage (%)	12	08

#### Question 4: Relevance of the study components

-		
Total Respondent	Yes	`No
276	254	22
Percentage (%)	92	08

Question 5: Satisfaction about prescribed course syllabus

Total Respondent	Yes	`No
276	248	28
Percentage (%)	90	10

Question 6: Job opportunities from the course

Total Respondent	Yes	`No
276	243	33
Percentage (%)	88	12

# Question 7: Scheme advantageous to study the subject in depth

Total Respondent	Semester	Annual
276	240	36
Percentage (%)	87	13

# Question 8: Whether Class room teaching methods Reachable?

Total Respondent	Yes	No
276	229	47
Percentage (%)	83	17

Question 9: Accessibility of Syllabus

-	• •	
Total Respondent	Accessible	Inaccessible
276	213	63
Percentage (%)	77	23

Percentage (%)	94	06

## Question 11.1: Suggested Add on Courses

2	
No. of	Percentage
Respondent	(%)
148	41
232	64
	No. of Respondent 148

## Question 12: Overall Impression on the course

Scale	No. of	Percentage (%)
	Respondent	
5	50	18
4	226	82
3	00	00
2	00	00
1	00	00
Total	276	100

## B Com ALUMINI FEEDBACK

## Question 5: Contentment with the course opted

(		
Total Respondent	Yes	`No
127	125	02
Percentage	98	02
(%)		

## Question 6: Relevance of the study components

Total Respondent	Yes	`No
127	127	00

# Question 10: Completion of Syllabus within stipulated duration

Total Respondent	Yes	No
276	257	19
Percentage (%)	93	07

## Question 11: Necessity of add on course

Total Respondent	Yes	No
276	259	17

Percentage (%)	100	00

Question 7: Satisfaction about prescribed course syllabus

Total Respondent	Yes	`No
127	127	00
Percentage (%)	100	00

Question 8: Placement opportunities from the course

Total Respondent	Yes	`No
127	119	08
Percentage (%)	94	06

#### Question 9: Necessity of the add on programmes

Total Respondent	Yes	`No
127	125	02
Percentage (%)	98	02

#### Question 9.1: Suggested Add on Courses

Courses	No. of	Percentage
	Respondent	(%)
Computer Courses	106	83
Communication English	98	77

#### Question 12: Overall Impression on the course

Scale	No. of	Percentage (%)
	Respondent	
5	91	72
4	36	28
3	00	00

2	00	00
1	00	00
Total	127	100

#### B Com PARENTS FEEDBACK

Question 5: Contentment with the course opted by your son or daughter

Total Respondent	Yes	`No
140	140	00
Percentage (%)	100	00

Question 6: Does the present curriculum help in overall development of your child?

Total Respondent	Yes	`No
140	138	02
Percentage (%)	99	01

Question 7: Does the present curriculum help your child meet the global challenges?

Total Respondent	Yes	`No
140	135	05
Percentage (%)	96	04

#### Question 8: Necessity of add on course

Total Respondent	Yes	No
140	115	25
Percentage (%)	82	18

Question 8.1: Suggested Add on Courses

Courses	No. of	Percentage
	Respondent	(%)
Computer Courses	90	64
Communicative English	75	54

#### Question 9: Overall Impression on the course

Scale	No. of Respondent	Percentage
		(%)
5	37	26
4	66	47
3	34	24
2	02	02
1	01	01
Total	140	100

### B.A. STUDENTS FEEDBACK

Total Respondent	Yes	`No
56	50	06
Percentage (%)	89	11

### Question 4: Relevance of the study components

Total Respondent	Yes	`No
56	42	14
Percentage (%)	75	25

Question 5: Satisfaction about prescribed course syllabus

Total Respondent	Yes	`No

56	41	15
Percentage (%)	73	27

Question 6: Job opportunities from the course

<b>C</b>		
Total Respondent	Yes	`No
56	50	06
Percentage (%)	89	11

Question 7: Scheme advantageous to study the subject in depth

Total Respondent	Semester	Annual
56	46	10
Percentage (%)	82	18

Question 8: Whether Class room teaching methods Reachable?

Total Respondent	Yes	No
56	44	12
Percentage (%)	79	21

### Question 9: Accessibility of Syllabus

•		
Total	Accessible	Inaccessible
Respondent		
56	54	02
Percentage (%)	96	04

### Question 10: Completion of Syllabus within stipulated duration

Yes	No
54	02
96	04
	54

### Question 11: Necessity of add on course

Total Respondent	Yes	No
56	54	02
Percentage (%)	96	04

### Question 11.1: Suggested Add on Courses

		D
Courses	No. of	Percentage
	Respondent	(%)
Computer Courses	51	91
Communication English	05	09

### Question 12: Overall Impression on the course

Question 12. Overall impression on the course			
Scale	No. of	Percentage (%)	
	Respondent		
5	44	79	
4	09	16	
3	03	05	
2	00	00	
1	00	00	
Total	56	100	

Majority of students say that competitive exam coaching is necessary.

### B.A. ALUMINI FEEDBACK

Question 5: Contentment with the course opted

Total Respondent	Yes	`No
27	27	00
Percentage (%)	100	00

Question 6: Relevance of the study components

Total Respondent	Yes	`No
27	15	12
Percentage (%)	56	44

### Question 7: Satisfaction about prescribed course syllabus

Total Respondent	Yes	`No
27	15	12
Percentage (%)	56	44

### Question 8: Placement opportunities from the course

Total Respondent	Yes	`No
27	19	08
Percentage (%)	70	30

### Question 9: Necessity of the add on programmes

Total Respondent	Yes	`No
27	24	03
Percentage (%)	89	11

### Question 9.1: Suggested Add on Courses

Courses	No. of	Percentage
	Respondent	(%)
Computer Courses	20	74
Communication English	07	26

### Question 12: Overall Impression on the course

Scale	No. of Respondent	Percentage (%)
5	09	33

4	11	41
3	06	22
2	01	04
1	00	00
Total	27	100

### B.A. PARENTS FEEDBACK

Question 5: Contentment with the course opted by your son or daughter

Total Respondent	Yes	`No
05	04	01
Percentage (%)	80	20
r crocinage (70)	00	20

Question 6: Does the present curriculum help in overall development of your child?

Total Respondent	Yes	`No
05	05	00
Percentage (%)	100	00

Question 7: Does the present curriculum help your child meet the global challenges?

Total Respondent	Yes	`No
05	04	01
Percentage (%)	80	20

Question 8: Necessity of add on course

Total Respondent	Yes	No
05	04	01

Percentage (%)	80	20

### Question 8.1: Suggested Add on Courses

Courses	No. of	Percentage (%)
	Respondent	
Computer Courses	04	80
Communicative English	01	20

### Question 9: Overall Impression on the course

Scale	No. of Respondent	Percentage
		(%)
5	04	80
4	01	20
3	00	00
2	00	00
1	00	00
Total	05	100

### SCIENCE STUDENTS FEEDBACK

### LIFE SCIENCE

Question 3: Contentment with the course opted

Total Respondent	Yes	`No
183	183	00
Percentage (%)	100	00

Question 4: Relevance of the study components

Total Respondent	Yes	`No
183	172	11
Percentage (%)	94	06

Question 5: Satisfaction about prescribed course	,0
syllabus	

Total Respondent	Yes	`No
183	24	159
Percentage (%)	13	87

#### Question 6: Job opportunities from the course

Total Respondent	Yes	`No
183	30	153
Percentage (%)	16	84

### Question 7: Scheme advantageous to study the subject in depth

subject in depti		
Total Respondent	Semester	Annual
183	33	150
Percentage (%)	18	82

### Question 8: Whether Class room teaching methods Reachable?

Total Respondent	Yes	No
183	29	154
Percentage (%)	16	84

### Question 9: Accessibility of Syllabus

Total Respondent	Accessible	Inaccessible
183	182	01
Percentage (%)	99	01

Question 10: Completion of Syllabus within stipulated duration

Total Respondent	Yes	No
183	173	10

Percentage (%)	95	05

### Question 11: Necessity of add on course

Yes	No
161	22
88	12
00	12
	161

### Question 11.1: Suggested Add on Courses

Courses	No. of	Percentage
	Respondent	(%)
Computer Courses	161	90
Communicative English	52	28

### Question 12: Overall Impression on the course

Question 12. Overall impression on the course				
Scale	No. of Respondent	Percentage		
	1	(%)		
5	41	22		
4	92	50		
3	44	24		
2	05	03		
1	01	01		
Total	183	100		

#### SCIENCE ALUMINI FEEDBACK LIFE SCIENCE

Question 5:	Contentment wi	th the course opted
-------------	----------------	---------------------

Total Respondent	Yes	`No
31	31	00
Percentage (%)	100	00

Question 6: Relevance of the study components

Total Respondent	Yes	`No
31	31	00
Percentage	100	00
(%)		

Question 7: Satisfaction about prescribed course syllabus

Total Respondent	Yes	`No
31	31	00
Percentage (%)	100	00

Question 8: Placement opportunities from the course

Total Respondent	Yes	`No
31	30	01
Percentage (%)	98	02

#### Question 9: Necessity of the add on programmes

Total Respondent	Yes	`No
31	25	06
Percentage (%)	81	19

### Question 9.1: Suggested Add on Courses

Courses	No. of	Percentage(%)
	Respondent	
Computer	15	48
Courses		

Communicative English	14	77

### Question 12: Overall Impression on the course

Scale	No. of Respondent	Percentage
		(%)
5	20	65
4	11	35
3	00	00
2	00	00
1	00	00
Total	31	100

### SCIENCE PARENTS FEEDBACK LIFE SCIENCE

Question 5: Contentment with the course opted by your son or daughter

Total Respondent	Yes	`No
16	15	01
Percentage (%)	94	06

Question 6: Does the present curriculum help in overall development of your child?

Total Respondent	Yes	`No
16	16	00
Percentage (%)	100	00

Question 7: Does the present curriculum help your child meet the global challenges?

Total Respondent	Yes	`No
16	11	05
Percentage (%)	69	31

#### Question 8: Necessity of add on course

Total Respondent	Yes	No
16	15	01
Percentage (%)	94	06

### Question 8.1: Suggested Add on Courses

Courses	No. of	Percentage(%)
	Respondent	
Computer	15	94
Courses	15	94
Communicative	12	75
English		

### Question 9: Overall Impression on the course

Scale	No. of Respondent	Percentage
		(%)
5	08	50
4	05	31
3	03	19
2	00	00
1	00	00
Total	16	100

### SCIENCE STUDENTS' FEEDBACK PHYSICAL SCIENCE

Question 3: Contentm	ent with the cou	irse opted
Total Deeman dent	Vac	<b>`N</b> la

Total Respondent	Yes	`No

65	62	03
Percentage (%)	95	05

### Question 4: Relevance of the study components

Total Respondent	Yes	`No
65	56	09
Percentage (%)	86	14

### Question 5: Satisfaction about prescribed course syllabus

Total Respondent	Yes	`No
65	51	14
Percentage (%)	79	21

### Question 6: Job opportunities from the course

Total Respondent	Yes	`No
65	44	21
Percentage (%)	68	32

### Question 7: Scheme advantageous to study the subject in depth

Total Respondent	Semester	Annual
65	57	08
Percentage (%)	88	12

### Question 8: Whether Class room teaching methods Reachable?

Total Respondent	Yes	No
65	61	04
Percentage (%)	94	06

### Question 9: Accessibility of Syllabus

Total Respondent	Accessible	Inaccessible
65	59	06

Percentage(%)	91	09

Question 10: Completion of Syllabus within stipulated duration

Total Respondent	Yes	No
65	61	04
Percentage (%)	94	06
reicentage (%)	94	00

Question 11: Necessity of add on course

Total Respondent	Yes	No
65	49	16
Percentage (%)	75	25

#### Question 11.1: Suggested Add on Courses

Courses	No. of	Percentage(%)
	Respondent	
Computer Courses	42	65
Communicative English	38	58

Question 12: Overall Impression on the course

Scale	No. of	Percentage (%)
	Respondent	
5	08	12
4	54	83
3	03	05
2	00	00
1	00	00
Total	65	100

### SCIENCE ALUMINI FEEDBACK PHYSICAL SCIENCE

Question 5: Contentment with the course opted

Total Respondent	Yes	`No
18	18	00
Percentage (%)	100	00

### Question 6: Relevance of the study components

Total Respondent	Yes	`No
18	18	00
Percentage (%)	100	00

Question 7: Satisfaction about prescribed course syllabus

Total Respondent	Yes	`No
18	18	00
Percentage (%)	100	00

### Question 8: Placement opportunities from the course

Total Respondent	Yes	`No
18	17	01
Percentage (%)	94	06

Question 9: Necessity of the add on programmes

Yes	`No
17	01
94	06
	170 94

### Question 9.1: Suggested Add on Courses

Courses	No. of	Percentage
	Respondent	(%)
Computer	07	81.39
Courses		

Communicative English	14	78
Aptitude test	01	06

Total Respondent	Yes	`No
14	12	02
Percentage (%)	86	14

#### Question 12: Overall Impression on the course

Scale	No. of Respondent	Percentage
		(%)
5	06	33
4	12	67
3	00	00
2	00	00
1	00	00
Total	18	100

### SCIENCE PARENTS FEEDBACK PHYSICAL SCIENCE

Question 5: Contentment with the course opted by your son or daughter

Total Respondent	Yes	`No
14	14	00
Percentage (%)	100	00

# Question 6: Does the present curriculum help in overall development of your child?

Total Respondent	Yes	`No
14	14	00
Percentage (%)	100	00

Question 7: Does the present curriculum help your child meet the global challenges?

### Question 8: Necessity of add on course

Yes	No
13	01
93	07
	Yes 13 93

### Question 8.1: Suggested Add on Courses

Courses	No. of	Percentage
	Respondent	(%)
Computer Courses	10	71
Communicative English	08	57

### Question 9: Overall Impression on the course

Scale	No. of Respondent	Percentage
		(%)
5	08	57
4	05	36
3	01	01
2	00	00
1	00	00
Total	14	100

### BCA STUDENTS' FEEDBACK

Question 3: Contentment with the course opt	ed
---	----

Total Respondent	Yes	`No
26	25	01
Percentage (%)	96	04

#### Question 4: Relevance of the study components

Total Respondent	Yes	`No
26	23	03
Percentage (%)	88	12

### Question 5: Satisfaction about prescribed course syllabus

Total Respondent	Yes	`No
26	24	02
Percentage (%)	92	08

### Question 6: Job opportunities from the course

Total Respondent	Yes	`No
26	25	01
Percentage (%)	96	04

### Question 7: Scheme advantageous to study the subject in depth

Total Respondent	Semester	Annual
26	26	00
Percentage (%)	100	00

### Question 8: Whether Class room teaching methods Reachable?

Total Respondent	Yes	No

26	23	03
Percentage (%)	88	12

### Question 9: Accessibility of Syllabus

Total	Accessible	Inaccessible
Respondent		
26	26	00
Percentage (%)	100	00

### Question 10: Completion of Syllabus within stipulated duration

Total Respondent	Yes	No
26	24	02
Percentage (%)	92	08

### Question 11: Necessity of add on course

Total Respondent	Yes	No
26	25	01
Percentage (%)	96	04

### Question 11.1: Suggested Add on Courses

Courses	No. of	Percentage
	Respondent	(%)
Computer Courses	10	38
Communicative English	21	81

Question 12: Overall Impression on the course

Scale	No. of Respondent	Percentage (%)
5	14	54
4	10	38
3	02	08
2	00	00
1	00	00
Total	26	100

### BCA ALUMINI FEEDBACK

Question 5: Contentmen	t with the course opted
------------------------	-------------------------

Total Respondent	Yes	`No
25	25	00
Percentage (%)	100	00

### Question 6: Relevance of the study components

Total Respondent	Yes	`No
25	25	00
Percentage (%)	100	00

### Question 7: Satisfaction about prescribed course syllabus

Total Respondent	Yes	`No
25	22	03
Percentage (%)	89	11

Question 8: Placement opportunities from the course

Total Respondent	Yes	`No
25	22	03
Percentage (%)	89	11

Question 9: Necessity of the add on programmes

Total Respondent	Yes	`No
25	24	01
Percentage (%)	97	03

### Question 9.1: Suggested Add on Courses

Courses	No. of Respondent	Percentage(%)
Computer Courses	10	40
Communicative English	23	92

### Question 12: Overall Impression on the course

Scale	No. of Respondent	Percentage
		(%)
5	20	80
4	02	08
3	02	08
2	01	04
1	00	00
Total	25	100

### BCA PARENTS FEEDBACK

Question 5: Contentment with the course opted by your son or daughter

Total Respondent	Yes	`No
11	11	00
Percentage (%)	100	00

## Question 6: Does the present curriculum help in overall development of your child?

#### cinita.

Total Respondent	Yes	`No
11	11	00
Percentage (%)	100	00

Question 7: Does the present curriculum help your child meet the global challenges?

Total Respondent	Yes	`No
11	11	00
Percentage (%)	100	00

Question 8: Necessity of add on course

Total Respondent	Yes	No
11	11	00
Percentage (%)	100	00

#### Question 8.1: Suggested Add on Courses

Courses	No. of	Percentage
	Respondent	(%)
Computer Courses	07	63
Communicative English	10	91

### Question 9: Overall Impression on the course

Scale	No. of Respondent	Percentage (%)
5	08	73

4	03	27
3	00	00
2	00	00
1	00	00
Total	11	100

#### BCA FEEDBACK FROM INDUSTRIES\EMPLOYERS

Question 3: Present curriculum gives enough competence

Total Respondent	Yes	`No
27	24	03
Percentage (%)	90	10

Question 4: Present curriculum in improving the communication skills of the students

Total Respondent	Yes	`No
27	24	03
Percentage (%)	90	10

Question 5: Scheme which is beneficial to the students in facing global challenges

Total Respondent	Semester	Annual
27	27	00
Percentage (%)	100	00

Question 6: Components which are to be incorporated in the academic syllabus

Total Respondent	Yes	`No
27	Maths :11	07

	Python :05	
	Android:04	
Percentage (%)	75%	25%

Question 7: Lacunae between the need of the industrial and the academic input

Total Respondent	Yes	No
27	20	07
Percentage (%)	75	25

Question 8: observation or suggestion about the present curriculum

Total Respondent	useful	Not useful
27	20	07
Percentage (%)	75	25

### Question 9: Necessity of add on course

Total Respondent	Yes	No
27	24	03
Percentage (%)	90	10

Question 10: Overall Impression on the course

Scale	No. of Respondent	Percentage
		(%)
5	14	52
4	10	37
3	03	11
2	00	00
1	00	00
Total	27	100

### BFND STUDENTS' FEEDBACK

Question 3: Contentment with the course opted

Total Respondent	Yes	`No
86	83	03
Percentage (%)	97	03

Question 4: Relevance of the study components

Total Respondent	Yes	`No
86	85	01
Percentage (%)	99	01

Question 5: Satisfaction	about prescribed course
syllabus	

Yes	`No
86	00
100	00
	86

### Question 6: Job opportunities from the course

Total Respondent	Yes	`No
86	85	01
Percentage (%)	99	01

Question 7: Scheme advantageous to study the
subject in depth

Total Respondent	Semester	Annual
86	86	00
Percentage (%)	100	00

### Question 8: Whether Class room teaching methods Reachable?

Total Respondent	Yes	No
86	85	01
Percentage (%)	99	01

### Question 9: Accessibility of Syllabus

Total	Accessible	Inaccessible
Respondent		
86	85	01
Percentage (%)	99	01

### Question 10: Completion of Syllabus within stipulated duration

Total Respondent	Yes	No
86	85	01
Percentage (%)	99	01

### Question 11: Necessity of add on course

Total Respondent	Yes	No
86	56	30
Percentage (%)	65	35

### Question 11.1: Suggested Add on Courses

Courses	No. of	Percentage
	Respondent	(%)
Computer	67	78
Courses		
Communicative English	34	40

### Question 12: Overall Impression on the course

Scale	No. of Respondent	Percentage (%)
5	63	73
4	23	27

3	00	00
2	00	00
1	00	00
Total	86	100

### BFND ALUMINI FEEDBACK

#### Question 5: Contentment with the course opted

Total Respondent	Yes	`No
05	05	00
Percentage (%)	100	00

#### Question 6: Relevance of the study components

Total Respondent	Yes	`No
05	05	00
Percentage (%)	100	00

### Question 7: Satisfaction about prescribed course syllabus

Total Respondent	Yes	`No
05	05	00
Percentage (%)	100	00

### Question 8: Placement opportunities from the course

Total Respondent	Yes	`No
05	05	00
Percentage (%)	100	00

### Question 9: Necessity of the add on programmes

Total Respondent	Yes	`No
05	03	02
Percentage (%)	60	40

Courses	No. of	Percentage
	Respondent	(%)
Computer	04	80
Courses		
Communicative English	01	20

Question 9.1: Suggested Add on Courses

Question 12: Overall Impression on the course

Scale	No. of Respondent	Percentage
		(%)
5	05	100
4	00	00
3	00	00
2	00	00
1	00	00
Total	05	100

### BFND PARENTS FEEDBACK

Question 5: Contentment with the course opted by your son or daughter

Total Respondent	Yes	`No
13	12	01
Percentage	92	08
(%)	72	00

Question 6: Does the present curriculum help in overall development of your child?

Total Respondent	Yes	`No
13	12	01
Percentage (%)	92	08

### Question 7: Does the present curriculum help your child meet the global challenges?

Total Respondent	Yes	`No
13	12	01
Percentage (%)	92	08

Question 8: Necessity of add on course

	01 444 011 00410	•
Total Respondent	Yes	No
13	12	01
Percentage (%)	92	08

### Question 8.1: Suggested Add on Courses

Courses	No. of	Percentage
	Respondent	(%)
Computer Courses	08	62
Communicative	05	38
English		

Any other- workshops and research activities.

Question 9: Overall Impression on the course
--

	Question 9. Overall impression on the course		
Scale	No. of Respondent	Percentage	
		(%)	
		(70)	
5	00	00	
4	00	00	
4	00	00	
3	02	15	
2	08	62	
2	08	02	
1	03	23	
Tatal	12	100	
Total	13	100	

### BHS STUDENTS' FEEDBACK

Question 3: Contentment with the course opted
---

Total Respondent	Yes	`No
39	34	05
Percentage	87	13
(%)		

#### Question 4: Relevance of the study components

Total Respondent	Yes	`No
39	38	01
Percentage	97	03
(%)		

### Question 5: Satisfaction about prescribed course syllabus

Total Respondent	Yes	`No
39	32	07
Percentage	82	18
(%)		

### Question 6: Job opportunities from the course

Total Respondent	Yes	`No
39	38	01
Percentage	97	03
(%)		

Question 7: Scheme advantageous to study the subject in depth

Total Respondent	Semester	Annual
39	39	00

Percentage		
(%)	100	00

### Question 8: Whether Class room teaching methods Reachable?

Total Respondent	Yes	No
39	29	10
Percentage	74	26
(%)		

### Question 9: Accessibility of Syllabus

Total	Accessible	Inaccessible
Respondent		
39	20	19
Percentage		
_	51	49
(%)		

### Question 10: Completion of Syllabus within stipulated duration

Total Respondent	Yes	No
39	28	11
Percentage	72	28
(%)		

#### Question 11: Necessity of add on course

Total Respondent	Yes	No
39	31	08
Percentage	79	21
(%)		

Question	11.1:	Suggested	Add	on Courses
----------	-------	-----------	-----	------------

Courses	No. of	Percentage
	Respondent	(%)
Computer Courses	04	11
Communicative English	37	95

### Question 12: Overall Impression on the course

Scale	No. of Deependent	Daraantaga
Scale	No. of Respondent	Percentage
		(0t)
		(%)
5	07	18
5	07	10
4	04	10
3	24	62
2	03	08
1	01	02
		100
Total	39	100

### BHS ALUMINI FEEDBACK

Ouestion 5. Contentment with the course obted	Ouestion 5:	Contentment with the course opted
---	-------------	-----------------------------------

· ·		1
Total Respondent	Yes	`No
03	03	00
Percentage	100	00
(%)		

Question 6: Relevance of the study components

Total Respondent	Yes	`No
03	03	00
Percentage	100	00
(%)		

Question 7: Satisfaction about prescribed course syllabus

Total Respondent	Yes	`No
03	03	00
Percentage	100	00
(%)		

### Question 8: Placement opportunities from the course

Total Respondent	Yes	`No
03	03	00
Percentage	100	00
(%)		

### Question 9: Necessity of the add on programmes

Total Respondent	Yes	`No
03	00	03
Percentage	00	100
(%)		

### Question 9.1: Suggested Add on Courses

Courses	No. of	Percentage
	Respondent	(%)
Computer Courses	01	33
Communicative English	02	67

### Question 12: Overall Impression on the course

Scale	No. of Respondent	Percentage
		(%)
5	03	100

4	00	00
3	00	00
2	00	00
1	00	00
Total	03	100

### Question 8: Necessity of add on course

Total Respondent	Yes	No
32	20	12
Percentage	62	38
(%)		

### Question 8.1: Suggested Add on Courses

Courses	No. of	Percentage
	Respondent	(%)
Computer Courses	17	53
Communicative English	15	47

Any other-

workshops and research activities.

#### Question 9: Overall Impression on the course

Scale	No. of Respondent	Percentage
		(%)
5	04	13
4	07	22
3	20	62
2	00	00
1	01	03
Total	32	100

### BHS PARENTS FEEDBACK

Question 5: Contentment with the course opted by your son or daughter

Total Respondent	Yes	`No
32	31	01
Percentage	97	03
(%)		

Question 6: Does the present curriculum help in overall development of your child?

Total Respondent	Yes	`No
32	26	06
Percentage	81	19
(%)		

Question 7: Does the present curriculum help your child meet the global challenges?

Total Respondent	Yes	`No
32	26	06
Percentage	81	09
(%)		

#### FEEDBACK FROM POST GRADUATE STUDENTS ON CURRICULUM 2017-18

### M.Sc. PHYSICS STUDENTS FEEDBACK

3. Are you satisfied with the course you opted?

Respondent	yes	no
43	43	1
percentage	97.67	2.33

4. Do you feel that the components you study are relevant?

Respondent	yes	No
43	42	1
percentage	97.67	2.33

5. Is the syllabus prescribed for the course satisfactory?

Respondent	yes	No
43	34	9
percentage	79.07	20.93

6. do you think that the course opted can bring you job opportunities?

Respondent	yes	No
43	37	6
percentage	86.05	13.95

7. Which scheme do you think is more advantageous to study the subject in depth?

Respondent	Semester	Annual
43	34	9
percentage	79.07	20.93

8. Is the teaching methods used in the classroom reachable to you?

Respondent	yes	no
43	31	12
percentage	72.09	27.91

9. Is the syllabus prescribed?

Responde	Accessib	inaccessib
nt	le	le
43	41	2
Percentag	95.35	4.65
e		

10. Is the syllabus covered within the stipulated duration every semester?

Respondent	yes	no
43	41	2
percentage	95.35	4.65

11. Do you think add on programmes are necessary for the students?

Respondent	yes	No
43	39	4
percentage	90.70	9.30

12. Mention the rate of your impression on the course.

Respo	very	Avera	not
ndent	goo	ge	useful
	d		
43	23	20	0
perce	53.4	46.51	0
ntage	9		

Comments:

1)prefer teaching methods which attract students.

2)Explain with example to understand the concept.

3)Research which done in recent years must be added in the syllabus.

4)Teachers can use audio visual aids to understand the syllabus.

5)Heavy syllabus in short duration of time.

### M.Sc. PHYSICS

### PARENTS FEEDBACK

5. Are you satisfied with the course opted by your son/ daughter?

Respondent	yes	no
36	35	1
percentage	97.23	2.77

6. Do you feel that present curriculum helps in the overall development of your child?

Respondent	yes	No
36	34	2
percentage	94.45	5.55

7. Do you think that the present curriculum helps your child to meet the global challenges?

Respondent	yes	No
36	35	1
percentage	97.23	2.77

8. Do you think add-on programmes are necessary for the students?

Respondent	yes	No
36	29	1
percentage	80.56	19.44

9. Mention the rate of your impression on the course (tick mark)

Respondent	very	Avera	not useful
	goo d	ge	
	d		
36	21	15	0
percentage	58.3	41.66	0
	3		

Comments:

1) We dont think overall development possible with this course.

2) For global changes, this curriculum is not so effective.

### **M.Sc. MATHEMATICS**

### STUDENTS FEEDBACK

3. Are you satisfied with the course you opted?

Respondent	yes	no
46	45	1
percentage	97.83	2.17

4. Do you feel that the components you study are relevant?

Respondent	yes	no
46	44	2
percentage	95.65	4.35

5. Is the syllabus prescribed for the course satisfactory?

Respondent	yes	No
46	44	2
percentage	95.65	4.35

6. do you think that the course opted can bring you job opportunities?

Respondent	yes	No
46	44	2
percentage	95.65	4.35

7. Which scheme do you think is more advantageous to study the subject in depth?

Respondent	Semester	Annual
46	29	17
percentage	63.04	39.96

8. Is the teaching methods used in the classroom reachable to you?

Respondent	yes	no
46	45	1
percentage	97.83	2.17

9. Is the syllabus prescribed?

Responde	Accessib	inaccessib
nt	le	le
46	46	0
percentag	100	0
e		

10. Is the syllabus covered within the stipulated duration every semester?

Respondent	yes	No
46	27	19
percentage	58.70	41.30

11. Do you think add on programmes are necessary for the students?

Respondent	yes	No
46	32	14
percentage	69.57	30.43

12. Mention the rate of your impression on the course.

Respond ent	very good	Averag e	not useful
46	25	21	0
percenta ge	54.35	45.65	0

Comments:

1) Syllabus are heavy when compared to time allotment.

2) Time period is given for a subject is not sufficient. Subject is heavy to teach and understand.

3) Organize personal development programmes.

### **M.Sc. MATHEMATICS**

### **ALUMINI FEEDBACK**

Question 5: Contentment with the course opted

Total Respondent	Yes	`No
15	15	0
Percentage	100	0
(%)		

#### Question 6: Relevance of the study components

Total Respondent	Yes	`No
15	15	0
Percentage	100	0
(%)		

Question 7: Satisfaction about prescribed course syllabus

Total Respondent	Yes	`No
15	14	1
Percentage	93.33	6,67
(,0)		

Question 8: Placement opportunities from the course

Total Respondent	Yes	`No
15	14	1
Percentage	93.33	6.67
(%)		

Question 9: Necessity of the add on programmes

Total Respondent	Yes	`No
15	13	2
Percentage	86.67	13.33
(%)		

Courses	No. of	Percentage
	Respondent	(%)
Computer Courses	8	53.33
Communication English	5	33.33

### Question 10: Overall Impression on the course

Scale	No. of Respondent	Percentage
		(%)
5	6	40
4	6	40
3	3	20
2		
1		
Total	15	100

### M.Sc. STATISTICS

### STUDENTS FEEDBACK

3. Are you satisfied with the course you opted?

Respondent	yes	no
9	9	0
percentage	100	0

4. Do you feel that the components you study are relevant?

Respondent	yes	no
9	9	0
percentage	100	0

5. Is the syllabus prescribed for the course satisfactory?

Respondent	yes	no
9	8	1
percentage	88.9	11.1

6. do you think that the course opted can bring you job opportunities?

Respondent	yes	No
9	9	0
percentage	100	0

7. Which scheme do you think is more advantageous to study the subject in depth?

Respondent	Semester	Annual
9	8	1
percentage	88.9	11.1

8. Is the teaching methods used in the classroom reachable to you?

Respondent	yes	no
9	9	0
percentage	100	0

9. Is the syllabus prescribed?

Responde nt	Accessib le	inaccessib le
9	9	0
percentag e	100	0

10. Is the syllabus covered within the stipulated duration every semester?

Respondent	yes	no
9	6	3
percentage	66.6	33.3

11. Do you think add on programmes are necessary for the students?

Respondent	yes	no
9	7	2
percentage	77.7	22.2

12. Mention the rate of your impression on the course.

Respon	very	Avera	not
dent	good	ge	useful
9		9	
percent		100	
age			

Comments:

1) The topics included in the syllabus contain lengthy derivations.

2) Inclusion of more practical related topics in the syllabus.

### M.Sc. COMPUTER SCIENCE

### STUDENTS FEEDBACK

3. Are you satisfied with the course you opted?

Respondent	yes	no
12	12	0
percentage	100	0

4. Do you feel that the components you study are relevant?

Respond	lent yes	no
12	12	0
percenta	.ge 100	0

5. Is the syllabus prescribed for the course satisfactory?

Respondent	yes	no
12	11	1
percentage	91.66	8.33

6. do you think that the course opted can bring you job opportunities?

Respondent	yes	No
12	11	1
percentage	891.66	8.33

7. Which scheme do you think is more advantageous to study the subject in depth?

Respondent	Semester	Annual
12	8	4
percentage	66.66	33.33

8. Is the teaching methods used in the classroom reachable to you?

Respondent	yes	no
12	12	0

percentage	100	0

9. Is the syllabus prescribed?

Responde	Accessib	inaccessib
nt	le	le
12	12	0
percentag	100	0
e		

10. Is the syllabus covered within the stipulated duration every semester?

Respondent	yes	no
12	12	0
percentage	100	0

11. Do you think add on programmes are necessary for the students?

Respondent	yes	no
12	10	2
percentage	83.33	16.66

12. Mention the rate of your impression on the course.

Respond ent	very good	Averag e	not useful
12	4	8	
percenta ge	33.33	66.66	

### **M.Sc. COMPUTER SCIENCE**

### PARENTS FEEDBACK

5. Are you satisfied with the course opted by your son/ daughter?

Respondent	yes	no
12	12	0
percentage	100	0

6. Do you feel that present curriculum helps in the overall development of your child?

Respondent	yes	no
12	12	0
percentage	100	0

7. Do you think that the present curriculum helps your child to meet the global challenges?

Respondent	yes	no
12	12	0
percentage	100	0

8. Do you think add-on programmes are necessary for the students?

Respondent	yes	no
12	10	2
percentage	83	16.66

9. Mention the rate of your impression on the course (tick mark)

Respon	very	Ave	not
dent	good	rag	usefu
		e	1

12	1	9	2
percent age	8.3	75	16.6

### **M.Sc. COMPUTER SCIENCE**

### **ALUMINI FEEDBACK**

5. Are you satisfied with the course opted by your son/ daughter?

Respondent	yes	no
12	12	0
percentage	100	0

6. Do you feel that present curriculum helps in the overall development of your child?

Respondent	yes	no
12	12	0
percentage	100	0

7. Do you think that the present curriculum helps your child to meet the global challenges?

Respondent	yes	no
12	12	0
percentage	100	0

8. Do you think add-on programmes are necessary for the students?

Respondent	yes	no
12	10	2
percentage	83	16.66

9. Mention the rate of your impression on the course (tick mark)

Respond ent	very good	Aver age	not useful
12	1	9	2
percenta ge	8.3	75	16.6

### M.Sc. COMPUTER SCIENCE INDUSTRIES/EMPLOYERS FEEDBACK

Question 5: Contentment with the course opted

Total Respondent	Yes	`No
4	4	0
Percentage	100	0
(%)		

Question 6: Relevance of the study components

Total Respondent	Yes	`No
4	4	0
Percentage	100	0
(%)		

Question 7: Satisfaction about prescribed course syllabus

Total Respondent	Yes	`No
4	4	0
Percentage	100	0
(%)		

Question 8: Placement opportunities from the course

Total Respondent	Yes	`No
4	4	0

Percentage	100	0
(%)	100	0

Question 9: Necessity of the add on programmes

Total Respondent	Yes	`No
4	3	1
Percentage (%)	75	25

### Question 9.1: Suggested Add on Courses

Courses	No. of	Percentage
	Respondent	(%)
Computer Courses	Nil	
Communication English	Nil	

### Question 10: Overall Impression on the course

Scale	No. of Respondent	Percentage
		(%)
4	3	75
3	1	25
2		
1		
Total	4	100

### M.Sc. BIOTECHNOLOGY

### STUDENTS FEEDBACK

3. Are you satisfied with the course you opted?

Respondent	yes	no
17	17	0
percentage	100	0

4. Do you feel that the components you study are relevant?

Respondent	yes	no
17	16	1
percentage	94.11	5.8

5. Is the syllabus prescribed for the course satisfactory?

Respondent	yes	no
17	15	2
percentage	88.23	11.76

6. do you think that the course opted can bring you job opportunities?

Respondent	yes	No
17	16	1
percentage	94.11	5.8

7. Which scheme do you think is more advantageous to study the subject in depth?

Respondent	Semester	Annual
17	15	2
percentage	88.23	11.76

8. Is the teaching methods used in the classroom reachable to you?

Respondent	yes	no
17	16	1
percentage	94.11	5.8

9. Is the syllabus prescribed?

Responde	Accessib	inaccessib
nt	le	le
17	16	1
percentag	94.11	5.8
e		

10. Is the syllabus covered within the stipulated duration every semester?

Respondent	yes	no
17	15	2
percentage	88.23	11.76

11. Do you think add on programmes are necessary for the students?

Respondent	yes	No
17	15	2
percentage	88.23	11.76

12. Mention the rate of your impression on the course.

Respo ndent	very good	Aver age	not useful
17	15	2	
percen tage	88.23	11.7 6	

### .Sc. BIOTECHNOLOGY

#### PARENTS FEEDBACK

5. Are you satisfied with the course opted by your son/ daughter?

Respondent	yes	no
17	16	1
percentage	94.11	5.8

6. Do you feel that present curriculum helps in the overall development of your child?

Respondent	yes	No
17	15	2
percentage	88.23	11.76

7. Do you think that the present curriculum helps your child to meet the global challenges?

Respondent	yes	No
17	16	1
percentage	94.11	5.8

8. Do you think add-on programmes are necessary for the students?

Respondent	yes	No
17	15	2

percentage	88.23	11.76
------------	-------	-------

9. Mention the rate of your impression on the course (tick mark)

Respond ent	very good	Aver age	not useful
17	16	1	
percenta	94.11	5.8	
ge			

### **M.Sc. BIOTECHNOLOGY**

### ALUMINI FEEDBACK

Question 5: Contentment with the course opted

Total Respondent	Yes	`No
4	4	0
Percentage	100	0
(%)		

### Question 6: Relevance of the study components

Total Respondent	Yes	`No
4	4	0
Percentage	100	0
(%)		

Question 7: Satisfaction about prescribed course syllabus

Total Respondent	Yes	`No
4	4	0
Percentage	100	0
(%)		

Question 8: Placement opportunities from the course

Total Respondent	Yes	`No
4	3	1
Percentage	75	25
(%)		

### Question 9: Necessity of the add on programmes

Total Respondent	Yes	`No	
4	2	2	
Percentage	50	50	
(%)			

Courses	No. of	Percentage
	Respondent	(%)
Computer Courses	3	75
Communication English	1	25

### Question 10: Overall Impression on the course

Scale	No. of Respondent	Percentage
		(%)
5	3	75
4	1	25
3		
2		
1		
Total	4	100

### M.Sc. ANAYTICAL CHEMISTRY STUDENTS FEEDBACK

3. Are you satisfied with the course you opted?

Respondent	yes	no
35	35	0
percentage	100	0

4. Do you feel that the components you study are relevant?

Respondent	yes	no
35	35	0
percentage	100	0

5. Is the syllabus prescribed for the course satisfactory?

Respondent	yes	no
35	35	0
percentage	100	0

6. do you think that the course opted can bring you job opportunities?

Respondent	yes	no
35	35	0
percentage	100	0

7. Which scheme do you think is more advantageous to study the subject in depth?

Respondent	Semester	Annual
35	35	0
percentage	100	0

8. Is the teaching methods used in the classroom reachable to you?

Respondent	yes	no
35	35	0
percentage	100	0

ndent	good	age	1
35	10	25	
perce ntage	29	71	

### M.Sc. ANAYTICAL CHEMISTRY PARENTS FEEDBACK

5. Are you satisfied with the course opted by your son/ daughter?

Respondent	yes	no
35	35	0
percentage	100	0

6. Do you feel that present curriculum helps in the overall development of your child?

Respondent	yes	no
35	35	0
percentage	100	0

7. Do you think that the present curriculum helps your child to meet the global challenges?

Respondent	yes	no
35	35	0
percentage	100	0

8. Do you think add-on programmes are necessary for the students?

Respondent	yes	no
35	31	4

### 9. Is the syllabus prescribed?

Responde	Accessib	inaccessib
nt	le	le
35	35	0
percentag	100	0
e		

10. Is the syllabus covered within the stipulated duration every semester?

Respondent	yes	no
35	35	0
percentage	100	0

11. Do you think add on programmes are necessary for the students?

Respondent	yes	no
35	33	2
percentage	94.5	5.5

12. Mention the rate of your impression on the course.

Respo	very	Aver	not
			usefu

percentage	89	11

9. Mention the rate of your impression on the course (tick mark)

Respondent	very good	Avera ge	not useful
35	13	22	
percentage	37	62	

# 5 5 0 Percentage 100 0 (%) 100 0

### Question 9: Necessity of the add on programmes

Total Respondent	Yes	`No
5	5	0
Percentage	100	0
(%)		

### M.Sc. ANAYTICAL CHEMISTRY ALUMINI FEEDBACK

### Question 5: Contentment with the course opted

Total Respondent	Yes	`No
5	5	0
Percentage	100	0
(%)		

### Question 6: Relevance of the study components

Total Respondent	Yes	`No
5	5	0
Percentage (%)	100	0

Question 7: Satisfaction about prescribed course syllabus

Total Respondent	Yes	`No
5	5	0
Percentage	100	0
(%)		

Question 8: Placement opportunities from the course

Total RespondentYes`No

### Question 9.1: Suggested Add on Courses

Courses	No. of	Percentage
	Respondent	(%)
Computer Courses		
Communication		
English		

### Question 10: Overall Impression on the course

Scale	No. of Respondent	Percentage
		(%)
4	4	80
3	1	20
2		
1		
Total		

### M.Sc. ORGANIC CHEMISTRY STUDENTS FEEDBACK

3. Are you satisfied with the course you opted?

Respondent	yes	no
20	20	0
percentage	100	0

4. Do you feel that the components you study are relevant?

Respondent	yes	no
20	19	1
percentage	95	5

5. Is the syllabus prescribed for the course satisfactory?

Respondent	yes	no
20	12	8
percentage	60	40

6. do you think that the course opted can bring you job opportunities?

Respondent	yes	no
20	20	0
percentage	100	0

7. Which scheme do you think is more advantageous to study the subject in depth?

Respondent	Semester	Annual
20	16	4
percentage	80	20

8. Is the teaching methods used in the classroom reachable to you?

Respondent	yes	No
20	18	2
percentage	90	10

9. Is the syllabus prescribed?

Respondent	Accessible	inaccessible
20	20	0
percentage	100	0

10. Is the syllabus covered within the stipulated duration every semester?

Respondent	yes	no
20	13	7
percentage	65	35

11. Do you think add on programmes are necessary for the students?

Respondent	yes	No
20	16	4
percentage	80	20

12. Mention the rate of your impression on the course.

Respondent	very good	Aver age	not useful
20	7	13	
percentage	35	65	

### M.Sc. GENERAL CHEMISTRY STUDENTS FEEDBACK

3. Are you satisfied with the course you opted?

Respondent	yes	no
9	9	0
percentage	100	0

4. Do you feel that the components you study are relevant?

Respondent	yes	no
9	9	0
percentage	100	0

5. Is the syllabus prescribed for the course satisfactory?

Respondent	yes	no
9	9	0
percentage	100	0

6. do you think that the course opted can bring you job opportunities?

Respondent	yes	no
9	9	0
percentage	100	0

7. Which scheme do you think is more advantageous to study the subject in depth?

Semester	Annual
9	0
100	0
	9

8. Is the teaching methods used in the classroom reachable to you?

yes	No
9	0
100	0
	9

9. Is the syllabus prescribed?

Respondent	Accessible	inaccessible
9	9	0
percentage	100	0

10. Is the syllabus covered within the stipulated duration every semester?

Respondent	yes	no
9	9	0
percentage	100	0

11. Do you think add on programmes are necessary for the students?

Respondent	yes	no
9	9	0
percentage	100	0

12. Mention the rate of your impression on the course.

Respondent	very good	Aver age	not useful
9	5	4	
percentage	55.5	44.4	

### M.Sc. CHEMISTRY PARENTS FEEDBACK

5. Are you satisfied with the course opted by your son/ daughter?

Respondent	yes	no
7	7	0
percentage	100	0

6. Do you feel that present curriculum helps in the overall development of your child?

Respondent	yes	no
7	7	0
percentage	100	0

7. Do you think that the present curriculum helps your child to meet the global challenges?

Respondent	yes	no
7	7	0
percentage	100	0

8. Do you think add-on programmes are necessary for the students?

Respondent	yes	no
7	7	0
percentage	100	0

9. Mention the rate of your impression on the course (tick mark)

Respond	very	Aver	not
ent	good	age	useful

7	5	2	
percenta ge	71.4	28.6	

### M.Sc. CHEMISTRY ALUMINI FEEDBACK

Question 5: Contentment with the course opted

Total Respondent	Yes	`No
14	14	0
Percentage	100	0
(%)		

Question 6: Relevance of the study components

Total Respondent	Yes	`No
14	14	0
Percentage	100	0
(%)		

Question 7: Satisfaction about prescribed course syllabus

Total Respondent	Yes	`No
14	14	0
Percentage	100	0

Question 8: Placement opportunities from the course

14	0
100	0

Question 9: Necessity of the add on programmes

Total Respondent	Yes	`No
14	14	0
Percentage	100	0
(%)		

Courses	No. of	Percentage
	Respondent	(%)
Computer Courses	8	57.1
Communication English	6	43

Question	10:	Overall	Impression	on the	course
----------	-----	---------	------------	--------	--------

Scale	No. of Respondent	Percentage
		(%)
	14	
4	7	50
3	7	50
2		
1		
Total		

4. Do you feel that the components you study are relevant?

Respondent	yes	no
22	22	0
percentage	100	0

5. Is the syllabus prescribed for the course satisfactory?

Respondent	yes	no
22	21	1
percentage	95.45	4.55

6. do you think that the course opted can bring you job opportunities?

Respondent	yes	no
22	22	0
percentage	100	0

7. Which scheme do you think is more advantageous to study the subject in depth?

Respondent	Semester	Annual
22	22	0
percentage	100	0

### M.Sc. BOTANY STUDENTS FEEDBACK

3. Are you satisfied with the course you opted?

Respondent	yes	no
22	22	0
percentage	100	0

8. Is the teaching methods used in the classroom reachable to you?

Respondent	yes	no
22	22	0
percentage	100	0

9. Is the syllabus prescribed?

Responde	Accessib	inaccessib
nt	le	le
22	22	0
percentag	100	0
e		

10. Is the syllabus covered within the stipulated duration every semester?

Respondent	yes	no
22	22	0
percentage	100	0

11. Do you think add on programmes are necessary for the students?

Respondent	yes	no
22	22	0
percentage	100	0

12. Mention the rate of your impression on the course.

Respondent	very	Avera	not
	good	ge	usef
			ul
22	11	8	3
percentage	50	36.36	13.6 4

### M.Sc. BOTANY PARENTS FEEDBACK

5. Are you satisfied with the course opted by your son/ daughter?

Respondent	yes	no
25	25	0
percentage	100	0

6. Do you feel that present curriculum helps in the overall development of your child?

Respondent	yes	no
25	25	0
percentage	100	0

7. Do you think that the present curriculum helps your child to meet the global challenges?

Respondent	yes	no
25	25	0
percentage	100	0

8. Do you think add-on programmes are necessary for the students?

Respondent	yes	no
25	25	0
percentage	100	0

9. Mention the rate of your impression on the course (tick mark)

Respond	very	Aver	not
ent	good	age	useful

25	25	
percenta ge	100	

Comments:

1) Job related extra courses are suggested in addition to curriculum.

Respondent	yes	no
12	12	0
percentage	100	0

7. Which scheme do you think is more advantageous to study the subject in depth?

Respondent	Semester	Annual
12	10	2
percentage	83.3	16.6

8. Is the teaching methods used in the classroom reachable to you?

Respondent	yes	no
12	12	0
percentage	100	0

9. Is the syllabus prescribed?

Responde	Accessib	inaccessib
nt	le	le
12	12	0
percentag	100	0
e		

10. Is the syllabus covered within the stipulated duration every semester?

Respondent	yes	no
12	12	0
percentage	100	0

### M.Sc. ZOOLOGY STUDENTS FEEDBACK

3. Are you satisfied with the course you opted?

Respondent	yes	No
12	12	0
percentage	100	0

4. Do you feel that the components you study are relevant?

Respondent	yes	no
12	12	0
percentage	100	0

5. Is the syllabus prescribed for the course satisfactory?

Respondent	yes	no
12	12	0
percentage	100	0

6. do you think that the course opted can bring you job opportunities?

11. Do you think add on programmes are necessary for the students?

Respondent	yes	no
12	6	6
percentage	50	50

12. Mention the rate of your impression on the course.

Respon dent	very good	Avera ge	not useful
12	5	7	
percent age	41.6	58.3	

## M.Sc. ZOOLOGY PARENTS FEEDBACK

5. Are you satisfied with the course opted by your son/ daughter?

Respondent	yes	no
12	12	0
percentage	100	0

6. Do you feel that present curriculum helps in the overall development of your child?

Respondent	yes	no
12	12	0
percentage	100	0

7. Do you think that the present curriculum helps your child to meet the global challenges?

	1	
Respondent	yes	no

12	12	0
percentage	100	0

8. Do you think add-on programmes are necessary for the students?

Respondent	yes	no
12	10	2
percentage	83.3	16.6

9. Mention the rate of your impression on the course (tick mark)

Respon	very	Ave	not
dent	good	rage	usefu
			1
12	5	7	
	41.6	50.0	
percent	41.6	58.3	
age			

#### M.Sc. FOOD SCIENCE AND NUTRITION STUDENTS FEEDBACK

3. Are you satisfied with the course you opted?

Respondent	yes	no
20	20	0
percentage	100	0

4. Do you feel that the components you study are relevant?

Respondent	yes	no
20	20	0
percentage	100	0

5. Is the syllabus prescribed for the course satisfactory?

Respondent	yes	no
20	20	0
percentage	100	0

6. do you think that the course opted can bring you job opportunities?

Respondent	yes	no
20	20	0
percentage	100	0

7. Which scheme do you think is more advantageous to study the subject in depth?

Respondent	Semester	Annual
20	20	0
percentage	100	0

8. Is the teaching methods used in the classroom reachable to you?

Respondent	yes	No
20	20	0
percentage	100	0

9. Is the syllabus prescribed?

Responde	Accessib	inaccessib
nt	le	le
20	20	0
nercentag	100	0
percentag e	100	0

10. Is the syllabus covered within the stipulated duration every semester?

Respondent	yes	no
20	20	0
percentage	100	0

11. Do you think add on programmes are necessary for the students?

Respondent	yes	no
20	0	20
percentage	0	100

12. Mention the rate of your impression on the course.

Respo ndent	very good	Aver age	not useful
20	20		
percen tage	100		

very good	Avera	not
	ge	useful
12		
100		
		ge 12

## M.Sc. FOOD SCIENCE AND NUTRITION PARENTS FEEDBACK

5. Are you satisfied with the course opted by your son/ daughter?

Respondent	yes	no
12	12	0
percentage	100	0

6. Do you feel that present curriculum helps in the overall development of your child?

Respondent	yes	no
12	12	0
percentage	100	0

7. Do you think that the present curriculum helps your child to meet the global challenges?

Respondent	yes	no
12	12	0
percentage	100	0

8. Do you think add-on programmes are necessary for the students?

Respondent	yes	no
12	0	12
percentage	0	100

9. Mention the rate of your impression on the course (tick mark)

## M.Sc. FOOD SCIENCE AND NUTRITION ALUMINI FEEDBACK

5. Are you satisfied with the course opted by your son/ daughter?

Respondent	yes	no
12	12	0
percentage	100	0

6. Do you feel that present curriculum helps in the overall development of your child?

Respondent	yes	no
12	12	0
percentage	100	0

7. Do you think that the present curriculum helps your child to meet the global challenges?

Respondent	yes	no
12	12	0
percentage	100	0

8. Do you think add-on programmes are necessary for the students?

Respondent	yes	no
12	0	12
percentage	0	100

9. Mention the rate of your impression on the course (tick mark)

Respond ent	very good	Aver age	not useful
12	12		
percenta ge	100		

# M.Sc. FOOD SCIENCE AND NUTRITION INDUSTRIES/EMPLOYERS FEEDBACK

Question 3: Present curriculum gives enough competence

Total Respondent	Yes	`No
5	5	0
Percentage	100	0
(%)		

Question 4: Present curriculum in improving the communication skills of the students

Total Respondent	Yes	`No
5	5	0
Percentage	100	0
(%)		

Question 5: Scheme which is beneficial to the students in facing global challenges

Total Respondent	Semester	Annual
5	5	0
Percentage (%)	100	0

Question 6: Components which are to be incorporated in the academic syllabus

Total Respondent	Yes	`No

Percentage	
(%)	

Question 7: Lacunae between the need of the industrial and the academic input

Total Respondent	Yes	No
Percentage		
(%)		

Question 8: observation or suggestion about the present curriculum

Total Respondent	useful	Not useful
Percentage		
(%)		

#### Question 9: Necessity of add on course

Total Respondent	Yes	No
5	0	5
Percentage	0	100
(%)		

Question 10: Overall Impression on the course

Scale	No. of Respondent	Percentage(%)
5	5	100
4		
3		
2		
1		
Total	5	100

## M.Sc. PSYCHOLOGY STUDENTS FEEDBACK

3. Are you satisfied with the course you opted?

Respondent	yes	no
7	7	0
percentage	100	0

4. Do you feel that the components you study are relevant?

Respondent	yes	no
7	7	0
percentage	100	0

5. Is the syllabus prescribed for the course satisfactory?

Respondent	yes	no
7	7	0
percentage	100	0

6. do you think that the course opted can bring you job opportunities?

Respondent	yes	no
7	7	0
percentage	100	0

7. Which scheme do you think is more advantageous to study the subject in depth?

Respondent	Semester	Annual
7	7	0
percentage	100	0

8. Is the teaching methods used in the classroom reachable to you?

Respondent	yes	no
7	7	0
percentage	100	0

9. Is the syllabus prescribed?

Respondent	Accessible	inaccessible
7	7	0
percentage	100	0

10. Is the syllabus covered within the stipulated duration every semester?

Respondent	yes	No
7	7	0
percentage	100	0

11. Do you think add on programmes are necessary for the students?

Respondent	yes	no
7	7	0
percentage	100	0

12. Mention the rate of your impression on the course.

Respondent	very good	Average	not useful
7		7	
percentage		100	

Revised Guidelines of IQAC and submission of AQAR

## M.Sc. PSYCHOLOGY PARENTS FEEDBACK

5. Are you satisfied with the course opted by your son/ daughter?

Respondent	yes	no
4	4	0
percentage	100	0

6. Do you feel that present curriculum helps in the overall development of your child?

Respondent	yes	no
4	4	0
percentage	100	0

7. Do you think that the present curriculum helps your child to meet the global challenges?

Respondent	yes	no
4	4	0
percentage	100	0

8. Do you think add-on programmes are necessary for the students?

Respondent	yes	no
4	4	0
percentage	100	0

9. Mention the rate of your impression on the course (tick mark)

Respon	very	Ave	not
dent	good	rage	usefu
			1

4	1	3	
percent age	25	75	

## M.Sc. PSYCHOLOGY ALUMINI FEEDBACK

Question 5:	Contentment	with	the	course	opted

Total Respondent	Yes	`No
3	3	0
Percentage	100	0
(%)		

Question 6: Relevance of the study components

Total Respondent	Yes	`No
3	3	0
Percentage	100	0
(%)		

Question 7: Satisfaction	about prescribed course
syllabus	

Total Respondent	Yes	`No
3	3	0
Percentage	100	0
(%)		

Question	8:	Placement	opportunities	from	the
course					

Total Respondent	Yes	`No
3	3	0
Percentage (%)	100	0

Total Respondent	Yes	`No
3	3	0
Percentage	100	0

Question 9: Necessity of the add on programmes

Question 9.1: Suggested Add on Courses

Courses	No. of	Percentage
	Respondent	(%)
Computer Courses	3	100
Communication English		

Question 10: Overall Impression on the course

Scale	No. of Respondent	Percentage
		(%)
5	1	33
4	1	33
3	1	33
2		
1		
Total	3	100

#### M. Com (GENERAL & IB) STUDENTS FEEDBACK

3. Are you satisfied with the course you opted?

Respondent	yes	no
72	72	0
percentage	100	0

4. Do you feel that the components you study are relevant?

Respondent	yes	No
72	69	3
percentage	96	4

5. Is the syllabus prescribed for the course satisfactory?

Respondent	yes	No
72	69	3
percentage	96	4

6. do you think that the course opted can bring you job opportunities?

Respondent	yes	No
72	52	20
percentage	72	28

7. Which scheme do you think is more advantageous to study the subject in depth?

Respondent	Semester	Annual
72	72	0
percentage	100	0

8. Is the teaching methods used in the classroom reachable to you?

Respondent	yes	No
72	72	0
percentage	100	0

Respondent	very good	Averag e	not useful
72	31	41	0
percentage	43	57	0

9. Is the syllabus prescribed?

Respondent	Accessible	inaccessible
72	72	0
percentage	100	0

10. Is the syllabus covered within the stipulated duration every semester?

Respondent	yes	no
72	70	0
percentage	100	0

11. Do you think add on programmes are necessary for the students?

Respondent	yes	no
72	62	10
percentage	86	14

12. Mention the rate of your impression on the course.

## M. Com (GENERAL & IB) PARENTS FEEDBACK

5. Are you satisfied with the course opted by your son/ daughter?

Respondent	yes	No
72	72	0
percentage	100	0

6. Do you feel that present curriculum helps in the overall development of your child?

Respondent	yes	No
72	70	2
percentage	97	3

7. Do you think that the present curriculum helps your child to meet the global challenges?

Respondent	yes	No
72	70	2
percentage	97	3

8. Do you think add-on programmes are necessary for the students?

Respondent	yes	no
72	70	2
percentage	97	3

9. Mention the rate of your impression on the course (tick mark)

Respo	very	Average	not
ndent	good		useful
72	48	24	0
percen	67	33	0
tage			
C			

percentage	100	0	

## M. Com (HRD) STUDENTS FEEDBACK

3. Are you satisfied with the course you opted?

Respondent	yes	no
10	9	1
percentage	90	10

4. Do you feel that the components you study are relevant?

Respondent	yes	No
10	8	2
percentage	80	20

5. Is the syllabus prescribed for the course satisfactory?

Respondent	yes	No
10	8	2
percentage	80	20

6. do you think that the course opted can bring you job opportunities?

Respondent	yes	No
10	7	3
percentage	70	30

7. Which scheme do you think is more advantageous to study the subject in depth?

Respondent	Semester	Annual
10	10	0

8. Is the teaching methods used in the classroom reachable to you?

Respondent	yes	No
10	10	0
percentage	100	0

#### 9. Is the syllabus prescribed?

Responde	Accessib	inaccessib
nt	le	le
10	8	2
percentag	80	20
e		

10. Is the syllabus covered within the stipulated duration every semester?

Respondent	yes	no
10	9	1
percentage	90	10

11. Do you think add on programmes are necessary for the students?

Respondent	yes	No
10	9	1
percentage	90	10

12. Mention the rate of your impression on the course.

Respo ndent	very good	Aver age	not useful
9	7	3	0
percen tage	70	30	0

Comments: 1) Communicative English courses, computer courses and certificate courses related to subject are required by students.

#### M. Com (HRD) PARENTS FEEDBACK

5. Are you satisfied with the course opted by your son/ daughter?

Respondent	yes	no
10	9	1
percentage	90	10

6. Do you feel that present curriculum helps in the overall development of your child?

Respondent	yes	No
10	9	1
percentage	90	10

7. Do you think that the present curriculum helps your child to meet the global challenges?

Respondent	yes	No
10	9	1
percentage	90	10

8. Do you think add-on programmes are necessary for the students?

Respondent	yes	No
10	10	0
percentage	100	0

9. Mention the rate of your impression on the course (tick mark)

Responden	very	Avera	not
t	good	ge	useful
10	6	4	
percentage	60	40	

## M. Com (HRD) ALUMINI FEEDBACK

Question 5: Contentment with the course opted

Total Respondent	Yes	`No
14	14	0
Percentage	100	0
(%)		

## Question 6: Relevance of the study components

Total Respondent	Yes	`No
14	13	1
Percentage		
	93	7
(%)		

Question 7: Satisfac	tion about	prescribed	course
syllabus			

Total Respondent	Yes	`No
14	13	1
Percentage (%)	93	7

Total Respondent	Yes	`No
14	14	0
Percentage	100	0
(%)		

Question 8: Placement opportunities from the course

Question 9: Necessity of the add on programmes

Total Respondent	Yes	`No
14	14	0
Percentage (%)	100	0

Question 9.1: Suggested Add on Courses

Courses	No. of Respondent	Percentage (%)
Computer Courses	9	56
Communication English	7	44

Question 1	0: Overall Im	pression on	the course

Scale	No. of Respondent	Percentage
		(%)
5		
4	7	50
3	7	50
2		
1		
Total	14	100

## M. Com (HRD) INDUSTRIES\EMPLOYERS FEEDBACK

Question	3:	Present	curriculum	gives	enough
competen	ce				

Total Respondent	Yes	`No
14	10	4
Percentage	71	29
(%)		

Question 4: Present curriculum in improving the communication skills of the students

Total Respondent	Yes	`No
14	13	1
Percentage	93	7
(%)		

Question 5: Scheme which is beneficial to the students in facing global challenges

Total Respondent	Semester	Annual
14	12	2
Percentage (%)	86	14

Question 6: Components which are to be incorporated in the academic syllabus

	-	
Total Respondent	Yes	`No
14	6	8
Percentage	43	57
(%)		

Question 7: Lacunae between the need of the industrial and the academic input

1	Total Respondent	Yes	No
	-		
	14	6	8
	Percentage		
	rereentage	43	57
	(%)		

Question 8: observation or suggestion about the present curriculum

Total Respondent	useful	Not useful
14	13	1
Percentage	93	7
(%)		

Question 9: Necessity of add on course

Total Respondent	Yes	No
14	12	2
Percentage (%)	86	14

Question 10: Overall Impression on the course

Scale	No. of Respondent	Percentage(%)
5	3	21
4	5	36
3	5	36
2	1	7
1		
Total	14	100

Comments:

 Feedbacks given should be implemented in the syllabus.

2) Curriculum should be more industry oriented.

3) Syllabus should be updated.

## M.S.W STUDENTS FEEDBACK

3. Are you satisfied with the course you opted?

Respondent	yes	no
22	22	-
percentage	100	

4. Do you feel that the components you study are relevant?

Respondent	yes	no
22	22	-
percentage	100	

5. Is the syllabus prescribed for the course satisfactory?

Respondent	yes	no
22	20	2
percentage	90	10

6. do you think that the course opted can bring you job opportunities?

Respondent	yes	no
22	22	
percentage	100	

7. Which scheme do you think is more advantageous to study the subject in depth?

Respondent	Semester	Annual
22	22	
percentage	100	

8. Is the teaching methods used in the classroom reachable to you?

Respondent	yes	no
22	22	
percentage	100	

9. Is the syllabus prescribed?

Responde	Accessib	inaccessib
nt	le	le
	22	
22	22	-
percentag	100	
e		

10. Is the syllabus covered within the stipulated duration every semester?

Respondent	yes	no
22	20	2
percentage	90	10

11. Do you think add on programmes are necessary for the students?

Respondent	yes	no
22	11	11
percentage	50	50

12. Mention the rate of your impression on the course.

			ne
Responde	very	Averag	not
nt	good	e	useful
22	19	03	
percentag e	86.3	13.7	

## M.S.W PARENTS FEEDBACK

5. Are you satisfied with the course opted by your son/ daughter?

Respondent	yes	no
19	19	
percentage	100	

6. Do you feel that present curriculum helps in the overall development of your child?

Respondent	yes	no
19	17	2
percentage	90	10

7. Do you think that the present curriculum helps your child to meet the global challenges?

Respondent	yes	no
19	16	3
percentage	84	16

8. Do you think add-on programmes are <u>necessary</u> for the students?

Respondent	yes	no
19	9	10
percentage	47	53

9. Mention the rate of your impression on the course (tick mark)

Respon	very	Ave	not

dent	good	rage	usefu 1
19	15	4	
percent age	79	21	

#### M.S.W ALUMINI FEEDBACK

5. Are you satisfied with the course opted by your son/ daughter?

Respondent	yes	no
19	19	
percentage	100	

6. Do you feel that present curriculum helps in the overall development of your child?

Respondent	yes	no
19	17	2
percentage	90	10

7. Do you think that the present curriculum helps your child to meet the global challenges?

Respondent	yes	no
19	16	3
percentage	84	16

8. Do you think add-on programmes are necessary for the students?

Respondent	yes	no
19	9	10

percentage	47	53	
------------	----	----	--

9. Mention the rate of your impression on the course (tick mark)

Responden t	very good	Avera ge	not useful
19	15	4	
percentage	79	21	

## M.S.W INDUSTRIES\EMPLOYERS FEEDBACK

Question 3: Present curriculum gives enough competence

Total Respondent	Yes	`No
10	6	4
Percentage	60	40
(%)		

Question 4: Present curriculum in improving the communication skills of the students

Total Respondent	Yes	`No
10	8	2
Percentage (%)	80	20
(,,,)		

Question 5: Scheme which is beneficial to the students in facing global challenges

Total Respondent	Semester	Annual
10	9	1
Percentage	90	10
(%)		

Question 6: Components which are to be incorporated in the academic syllabus

Total Respondent	Yes	`No
10	5	5
Percentage (%)	50	50

Question 7: Lacunae between the need of the industrial and the academic input

Total Respondent	Yes	No
10	6	4
Percentage	60	40
(%)		

Question 8: observation or suggestion about the present curriculum

Total Respondent	useful	Not useful
10	8	2
10	0	2
Percentage	80	20
(%)	80	20

#### Question 9: Necessity of add on course

Total Respondent	Yes	No
27	5	5
Percentage	50	50
(%)		

Question 10: Overall Impression on the course

Scale	No. of Respondent	Percentage(%)
5		
4	7	70
3	2	20
2	1	10
1		

Total 10	100
----------	-----

## M.A ENGLISH STUDENTS FEEDBACK

3. Are you satisfied with the course you opted?

Respondent	yes	no
17	17	0
percentage	100	0

4. Do you feel that the components you study are relevant?

Respondent	yes	no
17	17	0
percentage	100	0

5. Is the syllabus prescribed for the course satisfactory?

Respondent	yes	no
17	17	0
percentage	100	0

6. do you think that the course opted can bring you job opportunities?

Respondent	yes	no
17	17	0
percentage	100	0

7. Which scheme do you think is more advantageous to study the subject in depth?

Respondent	Semester	Annual
17	17	0

percentage	100	0
------------	-----	---

8. Is the teaching methods used in the classroom reachable to you?

Respondent	yes	no
17	17	0
percentage	100	0

Respo ndent	very good	Aver age	not useful
17	17		
percen tage	100		

#### M.A ENGLISH PARENTS FEEDBACK

5. Are you satisfied with the course opted by your son/ daughter?

Respondent	yes	no
17	17	0
percentage	100	0

6. Do you feel that present curriculum helps in the overall development of your child?

Respondent	yes	no
17	17	0
percentage	100	0

7. Do you think that the present curriculum helps your child to meet the global challenges?

Respondent	yes	no
17	17	0
percentage	100	0

8. Do you think add-on programmes are necessary for the students?

Respondent	yes	no
17	17	0

9. Is the syllabus prescribed?

Responde	Accessib	inaccessib
nt	le	le
17	17	0
percentag	100	0
e	100	0

10. Is the syllabus covered within the stipulated duration every semester?

Respondent	yes	no
17	17	0
percentage	100	0

11. Do you think add on programmes are necessary for the students?

Respondent	yes	no
17	17	0
percentage	100	0

12. Mention the rate of your impression on the course.

percentage	100	0

9. Mention the rate of your impression on the course (tick mark)

Responde nt	very good	Average	not useful
17	17		
percentag e	100		

#### M.A ENGLISH ALUMINI FEEDBACK

5. Are you satisfied with the course opted by your son/ daughter?

Respondent	yes	no
17	17	0
percentage	100	0

6. Do you feel that present curriculum helps in the overall development of your child?

Respondent	yes	no
17	17	0
percentage	100	0

7. Do you think that the present curriculum helps your child to meet the global challenges?

Respondent	yes	no
17	17	0
percentage	100	0

8. Do you think add-on programmes are necessary for the students?

Respondent	yes	no
17	17	0
percentage	100	0

9. Mention the rate of your impression on the course (tick mark)

Respon	very	Ave	not
dent	good	rage	usefu
			1
17	17		
percent	100		
age			

## M.A ECONOMICS STUDENTS FEEDBACK

3. Are you satisfied with the course you opted?

Respondent	yes	no
17	17	0
percentage	100	

4. Do you feel that the components you study are relevant?

Respondent	yes	no
17	17	0
percentage	100	

5. Is the syllabus prescribed for the course satisfactory?

Respondent	yes	no
17	17	0
percentage	100	

6. do you think that the course opted can bring you job opportunities?

Respondent	yes	No
17	17	0
percentage	100	

7. Which scheme do you think is more advantageous to study the subject in depth?

Respondent	Semester	Annual
17	17	0
percentage	100	

8. Is the teaching methods used in the classroom reachable to you?

Respondent	yes	no
17	17	0
percentage	100	

9. Is the syllabus prescribed?

Responde	Accessib	inaccessib
nt	le	le
17	17	0
percentag	100	
e		

10. Is the syllabus covered within the stipulated duration every semester?

Respondent	yes	no
17	17	0
percentage	100	

11. Do you think add on programmes are necessary for the students?

Respondent	yes	no
17	17	0
percentage	100	

12. Mention the rate of your impression on the course.

Respo	very	Aver	not
ndent	good	age	usefu
			1
17	17	0	0
perce	100		
ntage			

#### M.A ECONOMICS ALUMINI FEEDBACK

3. Are you satisfied with the course you opted?

Respondent	yes	no
17	17	0
percentage	100	

4. Do you feel that the components you study are relevant?

Responde	nt yes	no
17	17	0
percentag	e 100	

5. Is the syllabus prescribed for the course satisfactory?

Respondent	yes	no
17	17	0
percentage	100	

6. do you think that the course opted can bring you job opportunities?

Respondent	yes	No
17	17	0
percentage	100	

7. Which scheme do you think is more advantageous to study the subject in depth?

Respondent	Semester	Annual
17	17	0
percentage	100	

8. Is the teaching methods used in the classroom reachable to you?

Respondent	yes	no
17	17	0

[	percentage	100	

9. Is the syllabus prescribed?

Responde	Accessibl	inaccessibl
nt	e	e
17	17	0
17	17	0
percentage	100	

## M.A. JOURNALISM & MASS COMMUNICATION

#### STUDENTS FEEDBACK

3. Are you satisfied with the course you opted?

Respondent	yes	no
22	22	0
percentage	100%	0

4. Do you feel that the components you study are relevant?

Respondent	yes	no
22	22	0
percentage	100%	0

5. Is the syllabus prescribed for the course satisfactory?

Respondent	yes	no
22	22	0
percentage	100%	0

6. do you think that the course opted can bring you job opportunities?

Respondent yes no

22	21	01
percentage	95.45%	4.54%

7. Which scheme do you think is more advantageous to study the subject in depth?

Respondent	Semester	Annual
22	21	01
percentage	95.45%	4.54%

8. Is the teaching methods used in the classroom reachable to you?

Respondent	yes	no
22	22	0
percentage	100%	0

9. Is the syllabus prescribed?

Responde	Accessib	inaccessib
nt	le	le
22	22	0
percentag e	100%	0

10. Is the syllabus covered within the stipulated duration every semester?

Respondent	yes	no
22	21	01
percentage	95.45%	4.54%

11. Do you think add on programmes are necessary for the students?

Respondent	yes	no
22	20	02
percentage	90.90%	9.09%

12. Mention the rate of your impression on the course.

Respondent	very	Averag	not
	good	e	useful
22	20	02	0
percentage	90.90	9.09%	0
	%		

## M.A. JOURNALISM & MASS COMMUNICATION

#### PARENTS FEEDBACK

5. Are you satisfied with the course opted by your son/ daughter?

Respondent	yes	no
12	12	0
percentage	100%	0

6. Do you feel that present curriculum helps in the overall development of your child?

Respondent	yes	no
12	12	0
percentage	100%	0

7. Do you think that the present curriculum helps your child to meet the global challenges?

Respondent	yes	no

12	10	02
percentage	83.33%	16.66%

8. Do you think add-on programmes are necessary for the students?

Respondent	yes	no
12	09	03
percentage	75%	25%

9. Mention the rate of your impression on the course (tick mark)

Respon	very	Ave	not
dent	good	rage	usefu
			1
12	07	05	
percent	58.33	41.6	
age	%	6%	

## M.A. JOURNALISM & MASS COMMUNICATION

## ALUMINI FEEDBACK

Question 5: Contentment with the course opted

Total Respondent	Yes	`No	
06	06	0	
Percentage	100%	0	
(%)			

Question 6: Relevance of the study components

Total Respondent	Yes	`No
06	06	0
Percentage	100%	0

(%)	

Question 7: Satisfaction about prescribed course syllabus

Total Respondent	Yes	`No
06	06	0
Percentage	100%	0
(%)	10070	0

Question 8: Placement opportunities from the course

Total Respondent	Yes	`No
06	06	0
Percentage		
(%)	100%	0
(70)		

Question 9: Necessity of the add on programmes

Total Respondent	Yes	`No
06	06	0
Percentage	100%	0
(%)		

#### Question 9.1: Suggested Add on Courses

Courses	No. of	Percentage
	Respondent	(%)
Computer Courses	03	50%
Communication English	03	50%

Question 10: Overall Impression on the course

Scale	No. of Respondent	Percentage
		(%)
5	06	100%
4	0	0

3	0	0
2	0	0
1	0	0
Total	06	100

#### M.V.A STUDENTS FEEDBACK

3. Are you satisfied with the course you opted?

Respondent	yes	no
3	3	0
percentage	100	0

4. Do you feel that the components you study are relevant?

Respondent	yes	no
3	3	0
percentage	100	0

5. Is the syllabus prescribed for the course satisfactory?

Respondent	yes	no
3	3	0
percentage	100	0

6. do you think that the course opted can bring you job opportunities?

Respondent	yes	no
3	3	0
percentage	100	0

7. Which scheme do you think is more advantageous to study the subject in depth?

Respondent	Semester	Annual
3	2	1
percentage	66	34

8. Is the teaching methods used in the classroom reachable to you?

Respondent	yes	No
3	3	0
percentage	100	0

9. Is the syllabus prescribed?

Responde	Accessib	inaccessib
nt	le	le
3	3	0
percentag e	100	0

10. Is the syllabus covered within the stipulated duration every semester?

Respondent	yes	no
3	3	0
percentage	100	0

11. Do you think add on programmes are necessary for the students?

Respondent	yes	no
3	2	1
percentage	66	34

12. Mention the rate of your impression on the course.

Respondent	very good	Averag e	not useful	
3	1	2	9. co	. M our
percentage	34	66		

#### M.V.A PARENTS FEEDBACK

5. Are you satisfied with the course opted by your son/ daughter?

Respondent	yes	no
3	3	0
percentage	100	0

6. Do you feel that present curriculum helps in the overall development of your child?

Respondent	yes	no
3	1	2
percentage	34	66

7. Do you think that the present curriculum helps your child to meet the global challenges?

Respondent	yes	no
3	1	2
percentage	34	66

8. Do you think add-on programmes are necessary for the students?

Respondent	yes	no
3	2	1
percentage	66	34

Mention the rate of your impression on the
urse (tick mark)

Respon	very	Ave	not
dent	good	rage	usefu
			1
3	1	2	
percent	34	66	
age			

## FEEDBACK FROM UG TEACHERS ON CURRICULUM

## Department: UG PHYSICAL SCIENCE

5. Do you feel that the syllabus is defined in a way to clarify your teaching goals and what you expect your students to learn?

Respondent	10	Percentage
Poor	0	0
Fair	01	10%
Average	05	50%
Good	04	40%
Excellent	0	0

6. Is your syllabus sufficient to bridge the gap between industry standards /current global scenarios and academics?

Respondent	10	Percentage
Poor	02	20%
Fair	02	20%

Average	03	30%
Good	03	30%
Excellent	0	0

Respondent	10	Percentage
Challenging	0	0
Adequate	05	50%
Inadequate	03	30%
Dull	0	0
Irrelevant	02	20%

7. Is the timely coverage of syllabus possible in the mentioned number of hours?

Respondent	10	Percentage
Poor	0	0
Fair	02	20%
Average	02	20%
Good	06	60%
Excellent	0	0

8. Sufficient reference material and books are available for the topics mentioned in the syllabus?

Respondent	10	Percentage
Poor	01	10%
Fair	0	0
Average	03	30%
Good	06	60%
Excellent	0	0

9. The evaluation methods mentioned in the syllabus are sufficient for providing proper assessment?

Respondent	10	Percentage
Poor	0	0
Fair	0	0
Average	03	30%
Good	07	70%
Excellent	0	0

10. The syllabus is:

11. Learning value (in terms of skills, concepts, knowledge, analytical abilities or broadening perspectives)

Respondent	10	Percentage
Poor	03	30%
Fair	0	0
Average	03	30%
Good	04	40%
Excellent	0	0

12. Applicability/relevance to real life situations:

Respondent	10	Percentage
Poor	04	40%
Fair	0	0
Average	01	10%
Good	04	40%
Excellent	01	10%

13. Depth of the course content:

Respondent	10	Percentage
Poor	01	10%
Fair	02	20%
Average	03	30%
Good	04	40%
Excellent	0	0

14. Extent of the coverage of course:

Respondent	10	Percentage
Poor	01	10%
Fair	01	10%
Average	03	30%
Good	05	50%
Excellent	0	0

15. Relevance/learning value of Practical's/ project/report :

Respondent	10	Percentage
Poor	03	30%
Fair	0	0
Average	01	10%
Good	06	60%
Excellent	0	0

16. Overall Rating:

Respondent	10	Percentage
Poor	1	0
Fair	0	0
Average	4	40%

Good	5	50%
Excellent	0	0

## **Department: UG LIFE SCIENCE**

5. Do you feel that the syllabus is defined in a way to clarify your teaching goals and what you expect your students to learn?

Respondent	11	Percentage
Poor	01	09.09%
Fair	03	27.27%
Average	07	63.64%
Good	0	0
Excellent	0	0

6. Is your syllabus sufficient to bridge the gap between industry standards /current global scenarios and academics?

Respondent	11	Percentage
Poor	02	18.18%
Fair	01	09.10%
Average	05	45.45%
Good	03	27.27%
Excellent	0	0

7. Is the timely coverage of syllabus possible in the mentioned number of hours?

Respondent	11	Percentage
Poor	02	18.18
Fair	02	18.18%
Average	04	36.36%
Good	02	18.18%

Excellent	01	09.10%

8. Sufficient reference material and books are available for the topics mentioned in the syllabus?

Respondent	11	Percentage
Poor	0	0
Fair	03	27.27%
Average	01	09.09%
Good	06	54.55%
Excellent	01	09.09

9. The evaluation methods mentioned in the syllabus are sufficient for providing proper assessment?

Respondent	11	Percentage
Poor	0	0
Fair	01	09.10%
Average	05	45.45%
Good	05	45.45%
Excellent	0	0

10. The syllabus is :

Respondent	11	Percentage
Challenging	0	0
Adequate	08	72.73%
Inadequate	01	09.09%
Dull	02	18.18%
Irrelevant	0	0

e (in terms of skills, concepts, knowledge, analytical abilities or broadening perspectives)

Respondent	11	Percentage
Poor	01	09.10%
Fair	02	18.18%
Average	03	27.27%
Good	05	45.45%
Excellent	0	0

12. Applicability/relevance to real life situations:

Respondent	11	Percentage
Poor	02	18.18%
Fair	01	09.10%
Average	03	27.27%
Good	05	454.45%
Excellent	0	0

13. Depth of the course content :

Respondent	11	Percentage
Poor	0	0
Fair	03	27.27%
Average	02	18.18%
Good	06	54.55%
Excellent	0	0

14. Extent of the coverage of course :

Respondent	11	Percentage
Poor	0	0
Fair	02	18.19%
Average	05	45.45%
Good	04	36.36

Excellent	0	0

15. Relevance/learning value of Practical's/ project/report :

Respondent	11	Percentage
Poor	01	09.10%
Fair	02	18.18%
Average	03	27.27%
Good	05	45.45%
Excellent	0	0

16. Overall Rating :

Respondent	11	Percentage
Poor	01	09.10%
Fair	02	18.18%
Average	04	36.36%
Good	04	36.36%
Excellent	0	0

#### Department: UG BCA

5. Do you feel that the syllabus is defined in a way to clarify your teaching goals and what you expect your students to learn?

Respondent	06	Percentage
Poor	0	0
Fair	0	0
Average	04	66.67%
Good	02	33.33%
Excellent	0	0

6. Is your syllabus sufficient to bridge the gap between industry standards /current global scenarios and academics?

Respondent	06	Percentage
Poor	0	0
Fair	01	16.66%
Average	04	66.67%
Good	01	16.67%
Excellent	0	0

7. Is the timely coverage of syllabus possible in the mentioned number of hours?

Respondent	06	Percentage
Poor	0	0
Fair	0	0
Average	01	16.66%
Good	04	66.67%
Excellent	01	16.67%

8. Sufficient reference material and books are available for the topics mentioned in the syllabus?

Respondent	06	Percentage
Poor	0	0
Fair	01	16.67%
Average	01	16.67%
Good	03	50%
Excellent	01	16.66%

9. The evaluation methods mentioned in the syllabus are sufficient for providing proper assessment?

Respondent	06	Percentage
Poor	0	0
Fair	01	16.67%
Average	01	16.66%
Good	03	50%
Excellent	01	16.67%

10. The syllabus is :

Respondent	06	Percentage
Challenging	01	16.67%
Adequate	03	50%
Inadequate	02	33.33%
Dull	0	0
Irrelevant	0	0

11. Learning value (in terms of skills, concepts, knowledge, analytical abilities or broadening perspectives)

Respondent	06	Percentage
Poor	0	0
Fair	0	0
Average	03	50%
Good	03	50%
Excellent	0	0

12. Applicability/relevance to real life situations:

Respondent	06	Percentage
Poor	0	0
Fair	0	0
Average	03	50%
Good	03	50%

Excellent	0	0

13. Depth of the course content :

Respondent	06	Percentage
Poor	0	0
Fair	0	0
Average	02	33.33%
Good	04	66.67%
Excellent	0	0

14. Extent of the coverage of course :

Respondent	06	Percentage
Poor	0	0
Fair	02	33.33%
Average	02	33.33%
Good	02	33.34%
Excellent	0	0

15. Relevance/learning value of Practical's/ project/report :

Respondent	06	Percentage
Poor	0	0
Fair	0	0
Average	01	16.67%
Good	05	83.33%
Excellent	0	0

16. Overall Rating :

Respondent	06	Percentage
Poor	0	0
Fair	0	0
Average	02	33.33%

Good	04	66.67%
Excellent	0	0

#### Department: UG ARTS

5. Do you feel that the syllabus is defined in a way to clarify your teaching goals and what you expect your students to learn?

Respondent	17	Percentage
Poor	02	11.76%
Fair	0	0
Average	07	41.18%
Good	07	41.18%
Excellent	01	05.88%

6. Is your syllabus sufficient to bridge the gap between industry standards /current global scenarios and academics?

Respondent	17	Percentage
Poor	03	17.65%
Fair	05	29.41%

Resp	ondent	17		Perc	entage
Chal	lenging	01		05.8	8%
Adec	quate	10		58.8	2%
Inade	equate	03		17.6	5
Dull		03		17.6	5
Irrele	evant	0		0	
	Averag	e	04	ŀ	23.53%
	Good		04	ŀ	23.53%
	Excelle	ent	01	-	05.88%

7. Is the timely coverage of syllabus possible in the mentioned number of hours?

Respondent	17	Percentage
Poor	02	11.76%
Fair	0	0
Average	05	29.41%
Good	09	52.94%
Excellent	01	05.89%

8. Sufficient reference material and books are available for the topics mentioned in the syllabus?

Respondent	17	Percentage
Poor	01	05.89%
Fair	02	11.76%
Average	04	23.53%
Good	08	47.06%
Excellent	02	11.76%

9. The evaluation methods mentioned in the syllabus are sufficient for providing proper assessment?

Respondent	17	Percentage
Poor	02	11.76%
Fair	01	05.88%
Average	07	41.18%
Good	04	23.53%
Excellent	03	17.65%

10. The syllabus is :

11. Learning value (in terms of skills, concepts, knowledge, analytical abilities or broadening perspectives)

Respondent	17	Percentage
Poor	0	0
Fair	0	0
Average	09	52.94%
Good	06	35.30%
Excellent	02	11.76%

12. Applicability/relevance to real life situations :

Respondent	17	Percentage
Poor	03	17.65%
Fair	01	05.88%
Average	06	35.30%
Good	05	29.41%
Excellent	02	11.76%

13. Depth of the course content :

Respondent	17	Percentage
Poor	01	05.88%
Fair	01	05.88%
Average	09	52.94%
Good	04	23.54%
Excellent	02	11.76%

14. Extent of the coverage of course :

Respondent	17	Percentage
Poor	01	05.88%
Fair	02	11.76%
Average	08	47.06%
Good	05	29.42%
Excellent	01	05.88%

15. Relevance/learning value of Practical's/ project/report :

Respondent	17	Percentage
Poor	03	17.65%
Fair	02	11.76%
Average	04	23.53%
Good	06	35.30%
Excellent	02	11.76%

16. Overall Rating :

Respondent	17	Percentage
Poor	01	05.88%
Fair	01	05.88%
Average	07	41.18%
Good	06	35.30%
Excellent	02	11.76%

#### Department : UG B.Com

5. Do you feel that the syllabus is defined in a way to clarify your teaching goals and what you expect your students to learn?

Respondent	14	Percentage
Poor	0	0
Fair	06	42.86%
Average	02	14.28%
Good	06	42.86%
Excellent	0	0

6. Is your syllabus sufficient to bridge the gap between industry standards /current global scenarios and academics?

Respondent	14	Percentage
Poor	04	28.57%
Fair	02	14.29%

Respondent	14		P	Percentage	
Challenging	0	)	0		
Adequate	0	7	5	0%	
Inadequate	0	4	2	8.58%	
Dull	0	)	0		
Irrelevant	0	3	2	1.42%	
Average		06		42.85%	
Good		02		14.29%	
Excellent		0		0	

7. Is the timely coverage of syllabus possible in the mentioned number of hours?

Respondent	14	Percentage
Poor	0	0
Fair	03	21.43%
Average	04	28.57%
Good	07	50%
Excellent	0	0

8. Sufficient reference material and books are available for the topics mentioned in the syllabus?

Respondent	14	Percentage
Poor	0	0
Fair	02	14.29%
Average	03	21.43%

Good	08	57.14%
Excellent	01	07.14%

9. The evaluation methods mentioned in the syllabus are sufficient for providing proper assessment?

Respondent	14	Percentage
Poor	0	0
Fair	02	14.28%
Average	06	42.86%
Good	06	42.86%
Excellent	0	0

10. The syllabus is :

11. Learning value (in terms of skills, concepts, knowledge, analytical abilities or broadening perspectives)

Respondent	14	Percentage
Poor	01	07.14%
Fair	03	21.43%
Average	06	42.86%
Good	04	28.57%
Excellent	0	0

12. Applicability/relevance to real life situations

Respondent	14	Percentage
Poor	02	14.28%
Fair	0	0

Average	09	64.29%
Good	03	21.43%
Excellent	0	0

13. Depth of the course content :

Respondent	14	Percentage
Poor	02	14.29%
Fair	04	28.57%
Average	04	28.57%
Good	04	28.57%
Excellent	0	0

14. Extent of the coverage of course :

Respondent	14	Percentage
Poor	0	0
Fair	03	21.43%
Average	07	50%
Good	04	28.57%
Excellent	0	0

15. Relevance/learning value of Practical's/ project/report :

Respondent	14	Percentage
Poor	03	21.43%
Fair	04	28.57%
Average	03	21.43%
Good	04	28.57%
Excellent	0	0

16. Overall Rating :

Respondent	14	Percentage
Poor	01	07.14%

Fair	01	07.14%
Average	07	50%
Good	05	35.72%
Excellent	0	0

#### Department: UG MANAGEMENT & BHRD

5. Do you feel that the syllabus is defined in a way to clarify your teaching goals and what you expect your students to learn?

Respondent	09	Percentage
Poor	0	0
Fair	0	0
Average	01	11.11%
Good	08	88.89%
Excellent	0	0

6. Is your syllabus sufficient to bridge the gap between industry standards /current global scenarios and academics?

Respondent	09	Percentage
Poor	0	0
Fair	01	11.11%
Average	05	55.56%
Good	03	33.33%
Excellent	0	0

7. Is the timely coverage of syllabus possible in the mentioned number of hours?

Respondent	09	Percentage
Poor	0	0
Fair	02	22.23%

Average	03	33.33%
Good	03	33.33%
Excellent	01	11.11%

8. Sufficient reference material and books are available for the topics mentioned in the syllabus?

Respondent	09	Percentage
Poor	02	22.22%
Fair	0	0
Average	02	22.22%
Good	03	33.34%
Excellent	02	22.22%

9. The evaluation methods mentioned in the syllabus are sufficient for providing proper assessment?

Respondent	09	Percentage
Poor	0	0
Fair	02	22.22%
Average	0	0
Good	04	44.44%
Excellent	03	33.34%

10. The syllabus is :

11. Learning value (in terms of skills, concepts, knowledge, analytical abilities or broadening perspectives)

Respondent	09	Percentage

Poor	0	0
Fair	0	0
Average	02	22.22%
Good	06	66.67%
Excellent	01	11.11%

12. Applicability/relevance to real life situations

Respondent	09	Percentage
Poor	0	0
Fair	01	11.11%
Average	04	44.45%
Good	02	22.22%
Excellent	02	22.22%

13. Depth of the course content:

:

Respondent	09	Percentage
Poor	0	0
Fair	02	22.22%
Average	01	11.11%
Good	04	44.45%
Excellent	02	22.22%

14.	Respondent	09	Percentage
Extent of the	Challenging	0	0
covera ge of	Adequate	06	66.67%
course	Inadequate	03	33.33%
:	Dull	0	0
	Irrelevant	0	0
	Respondent	09	Percentage

Poor	0	0
Fair	02	22.22%
Average	02	22.22%
Good	04	44.45%
Excellent	01	11.11%

15. Relevance/learning value of Practical's/ project/report :

Respondent	09	Percentage
Poor	0	0
Fair	04	44.45%
Average	0	0
Good	05	55.55%
Excellent	0	0

16. Overall Rating :

Respondent	09	Percentage
Poor	0	0
Fair	02	22.22%
Average	01	11.11%
Good	06	66.67%
Excellent	0	0

#### SUGGESTIONS BY THE TEACHERS:

1. Syllabus should be updated with recent technologies, developments and industry demands.

- 2. Distribution of proper syllabus is necessary.
- 3. Syllabus is heavy to complete in a semester.

4. Make syllabus as a challenging and creative one.

5. Change the syllabus that helps the student to write competitive exams. Some topics can be replaced.

6. Make the syllabus which is relevant to real life.

7. Include more practical/ handling techniques.

## FEEDBACK FROM PG TEACHERS ON CURRICULUM

#### Department: PG MATHEMATICS

5. Do you feel that the syllabus is defined in a way to clarify your teaching goals and what you expect your students to learn?

Respondent	06	Percentage
Poor	0	0
Fair	0	0
Average	01	17%
Good	05	83%
Excellent	0	0

6. Is your syllabus sufficient to bridge the gap between industry standards /current global scenarios and academics?

Respondent	06	Percentage
Poor	0	0%
Fair	01	17%
Average	03	50%
Good	02	33%
Excellent	0	0%

7. Is the timely coverage of syllabus possible in the mentioned number of hours?

Respondent	06	Percentage
Poor	02	33%
Fair	03	50%
Average	0	0
Good	1	17%
Excellent	0	0

8. Sufficient reference material and books are available for the topics mentioned in the syllabus?

Respondent	06	Percentage
Poor	0	0
Fair	0	0
Average	03	50%
Good	02	33%
Excellent	01	17%

9. The evaluation methods mentioned in the syllabus are sufficient for providing proper assessment?

Respondent	06	Percentage
Poor	0	0
Fair	0	0
Average	3	50%
Good	3	50%
Excellent	0	0

10. The syllabus is:

	Respondent	06	Percentage
	Challenging	01	17%
	Adequate	05	83%
	Inadequate	0	0
11.	Dull	0	0
Learni		Ŭ.	-
ng	Irrelevant	0	0
value			

(in terms of skills, concepts, knowledge, analytical abilities or broadening perspectives)

Respondent	06	Percentage
Poor	0	0
Fair	0	0
Average	02	33%
Good	04	67%
Excellent	0	0

12. Applicability/relevance to real life situations:

Respondent	06	Percentage
Poor	02	33%
Fair	0	0
Average	02	33%
Good	02	33%
Excellent	0	0

13. Depth of the course content:

Respondent	06	Percentage
Poor	0	0

Fair	0	0
Average	01	17%
Good	05	83%
Excellent	0	0

14. Extent of the coverage of course:

Respondent	06	Percentage
Poor	0	0
Fair	0	0
Average	06	100%
Good	0	0
Excellent	0	0

15. Relevance/learning value of Practical's/ project/report :

Respondent	06	Percentage
Poor	0	0
Fair	01	17%
Average	01	17%
Good	04	67%
Excellent	0	0

16. Overall Rating:

Respondent	06	Percentage
Poor	0	0
Fair	0	0
Average	04	67%
Good	02	33%
Excellent	0	0

## PG MASS COMMUNICATION AND JOURNALISM

5. Do you feel that the syllabus is defined in a way to clarify your teaching goals and what you expect your students to learn?

Respondent	05	Percentage
Poor	0	0
Fair	0	0
Average	05	100%
Good	0	0
Excellent	0	0

6. Is your syllabus sufficient to bridge the gap between industry standards /current global scenarios and academics?

Respondent	05	Percentage
Poor	0	0
Fair	02	40%
Average	02	40%
Good	01	20%
Excellent	0	0

7. Is the timely coverage of syllabus possible in the mentioned number of hours?

Respondent	05	Percentage
Poor	0	0
Fair	0	0
Average	0	0
Good	04	80%
Excellent	01	20%

8. Sufficient reference material and books are available for the topics mentioned in the syllabus?

Respondent	05	Percentage
Poor	0	0
Fair	01	20%
Average	03	60%
Good	01	20%
Excellent	0	0

9. The evaluation methods mentioned in the syllabus are sufficient for providing proper assessment?

Respondent	05	Percentage
Poor	0	0
Fair	0	0
Average	02	40%
Good	03	60%
Excellent	0	0

10. The syllabus is :

11. Learning value (in terms of skills, concepts, knowledge, analytical abilities or broadening perspectives)

Respondent	05	Percentage
Poor	0	0
Fair	0	0
Average	04	80%
Good	01	20%
Excellent	0	0

12. Applicability/relevance to real life situations:

Respondent	05	Percentage
Poor	0	0
Fair	01	20%
Average	03	60%
Good	01	20%
Excellent	0	0

13. Depth of the course content :

Respondent	05	Percentage
Poor	0	0
Fair	0	0
Average	04	80%
Good	01	20%
Excellent	0	0

1	•

_			
Extent of the	Respondent	05	Percentage
covera ge of	Challenging	0	0
course	Adequate	01	20%
:	Inadequate	02	40%
	Dull	02	40%
	Irrelevant	0	0
	Respondent	05	Percentage
	Poor	0	0
	Fair	01	20%
	Average	04	80%
	Good	0	0

Excellent	0	0

15. Relevance/learning value of Practical's/ project/report :

Respondent	05	Percentage
Poor	0	0
Fair	0	0
Average	04	80%
Good	0	0
Excellent	01	20%

16. Overall Rating :

Respondent	05	Percentage
Poor	0	0
Fair	0	0
Average	03	60%
Good	02	40%
Excellent	0	0

# Department: PG FOOD SCIENCE AND NUTRITION

5. Do you feel that the syllabus is defined in a way to clarify your teaching goals and what you expect your students to learn?

Respondent	04	Percentage
Poor	0	0
Fair	0	0
Average	0	0
Good	04	100%

0	0
0	0
	0

6. Is your syllabus sufficient to bridge the gap between industry standards /current global scenarios and academics?

Respondent	04	Percentage
Poor	0	0
Fair	0	0
Average	0	0
Good	03	75%
Excellent	01	25%

7. Is the timely coverage of syllabus possible in
the mentioned number of hours?

Respondent	04	Percentage
Poor	0	0
Fair	0	0
Average	0	0
Good	0	0
Excellent	04	100%

8. Sufficient reference material and books are available for the topics mentioned in the syllabus?

Respondent	04	Percentage
Poor	0	0
Fair	0	0
Average	04	100%
Good	0	0
Excellent	0	0

9. The evaluation methods mentioned in the syllabus are sufficient for providing proper assessment?

Respondent	04	Percentage
Poor	0	0
Fair	0	0
Average	0	0
Good	03	75%
Excellent	01	25%

10. The syllabus is :

Respondent	04	Percentage	
Challenging	02	50%	
Adequate	02	50%	
Inadequate	0	0	
Dull	0	0	11. Learni
Irrelevant	0	0	ng
-		•	value

(in terms of skills, concepts, knowledge, analytical abilities or broadening perspectives)

Respondent	04	Percentage
Poor	0	0
Fair	0	0
Average	0	0
Good	04	100%
Excellent	0	0

12. Applicability/relevance to real life situations:

Respondent	04	Percentage
Poor	0	0
Fair	0	0

Average	0	0
Good	01	25%
Excellent	03	75%

13. Depth of the course content :

·		_
Respondent	04	Percentage
Poor	0	0
	-	
Fair	0	0
Average	0	0
C		
Good	02	50%
Excellent	02	50%

14. Extent of the coverage of course :

Respondent	04	Percentage
Poor	0	0
Fair	0	0
Average	0	0
Good	02	50%
Excellent	02	50%

15. Relevance/learning value of Practical's/ project/report :

Respondent	04	Percentage
Poor	0	0
Fair	0	0
Average	0	0
Good	03	75%
Excellent	01	25%

16. Overall Rating :

Respondent	04	Percentage
Poor	0	0

Fair	0	0
Average	0	0
Good	02	50%
Excellent	02	50%

#### Department: PG COMPUTER SCIENCE

5. Do you feel that the syllabus is defined in a way to clarify your teaching goals and what you expect your students to learn?

Respondent	04	Percentage
Poor	0	0
Fair	0	0
Average	0	0
Good	04	100%
Excellent	0	0

6. Is your syllabus sufficient to bridge the gap between industry standards /current global scenarios and academics?

Respondent	04	Percentage
Poor	0	0
Fair	0	0

Responde	ent 04		Percentage
Challengi	ng 02		50%
Adequate	02		50%
Inadequat	ie 0		0
Dull	0		0
Irrelevant	0		0
Ave	erage	0	0

Good	04	100%
Excellent	0	0

7. Is the timely coverage of syllabus possible in the mentioned number of hours?

Respondent	04	Percentage
Poor	0	0
Fair	01	25%
Average	01	25%
Good	02	50%
Excellent	0	0

8. Sufficient reference material and books are available for the topics mentioned in the syllabus?

Respondent	04	Percentage
Poor	0	0
Fair	0	0
Average	01	25%
Good	01	25%
Excellent	02	50%

9. The evaluation methods mentioned in the syllabus are sufficient for providing proper assessment?

Respondent	04	Percentage
Poor	0	0
Fair	0	0
Average	0	0
Good	04	100%
Excellent	0	0

10. The syllabus is :

11. Learning value (in terms of skills, concepts, knowledge, analytical abilities or broadening perspectives)

Respondent	04	Percentage
Poor	0	0
Fair	0	0
Average	01	25%
Good	02	50%
Excellent	01	25%

12. Applicability/relevance to real life situations

Respondent	04	Percentage
Poor	0	0
Fair	0	0
Average	02	25%
Good	02	25%
Excellent	0	0

13. Depth of the course content :

Respondent	04	Percentage
Poor	0	0
Fair	0	0
Average	01	25%
Good	03	75%
Excellent	0	0

14. Extent of the coverage of course :

Respondent	04	Percentage
Poor	0	0
Fair	0	0
Average	01	25%

Good	03	75%
Excellent	0	0

15. Relevance/learning value of Practical's/ project/report :

Respondent	04	Percentage
Poor	0	0
Fair	0	0
Average	02	25%
Good	02	25%
Excellent	0	0

16. Overall Rating :

Respondent	04	Percentage
Poor	0	0
Fair	0	0
Average	0	0
Good	04	100%
Excellent	0	0

## Department: PG ZOOLOGY

5. Do you feel that the syllabus is defined in a way to clarify your teaching goals and what you expect your students to learn?

Respondent	04	Percentage
Poor	0	0
Fair	0	0
Average	0	0
Good	03	75%
Excellent	01	25%

6. Is your syllabus sufficient to bridge the gap between industry standards /current global scenarios and academics?

Respondent	04	Percentage
Poor	0	0

Respondent	04	Percentage
Challenging	01	25%
Adequate	03	75%
Inadequate	0	0
Dull	0	0
Irrelevant	0	0

Fair	0	0
Average	01	25%
Good	03	75%
Excellent	0	0

7. Is the timely coverage of syllabus possible in the mentioned number of hours?

Respondent	04	Percentage
Poor	0	0
Fair	01	25%
Average	02	50%
Good	01	25%
Excellent	0	0

8. Sufficient reference material and books are available for the topics mentioned in the syllabus?

Respondent	04	Percentage
Poor	02	50%
Fair	0	0

Average	02	25%
Good	0	0
Excellent	0	0

9. The evaluation methods mentioned in the syllabus are sufficient for providing proper assessment?

Respondent	04	Percentage
Poor	0	0
Fair	0	0
Average	01	25%
Good	03	75%
Excellent	0	0

10. The syllabus is :

11. Learning value (in terms of skills, concepts, knowledge, analytical abilities or broadening perspectives)

Respondent	04	Percentage
Poor	0	0
FUUI	0	0
Fair	0	0
Average	0	0
Good	04	100%
Excellent	0	0

12. Applicability/relevance to real life situations

Respondent	04	Percentage
Poor	0	0
Fair	01	25%
Average	0	0
Good	01	25%
Excellent	02	50%

13. Depth of the course content :

Respondent	04	Percentage
Poor	0	0
Fair	0	0
Average	01	25%
Good	03	75%
Excellent	0	0

14. Extent of the coverage of course :

Respondent	04	Percentage
Poor	0	0
Fair	02	50%
Average	0	0
Good	02	50%
Excellent	0	0

15. Relevance/learning value of Practical's/ project/report :

Respondent	04	Percentage
Poor	0	0
Fair	0	0
Average	0	0
Good	02	50%
Excellent	02	50%

16. Overall Rating :

Respondent	04	Percentage
Poor	0	0
Fair	0	0
Average	01	25%
Good	03	75%
Excellent	0	0

### Department: PG BOTANY

5. Do you feel that the syllabus is defined in a way to clarify your teaching goals and what you expect your students to learn?

Respondent	04	Percentage
Poor	0	0
Fair	0	0
Average	01	25%
Good	02	50%
Excellent	01	25%

6. Is your syllabus sufficient to bridge the gap between industry standards /current global scenarios and academics?

Respondent	04	Percentage
Poor	0	0
Fair	0	0
Average	02	50%
Good	03	75%
Excellent	0	0

7. Is the timely coverage of syllabus possible in the mentioned number of hours?

Respondent	04	Percentage
Challenging	0	0
Adequate	04	100%
Inadequate	0	0
Dull	0	0
Irrelevant	0	0

Respondent	04	Percentage
Poor	0	0
Fair	0	0
Average	02	50%
Good	0	0
Excellent	02	50%

8. Sufficient reference material and books are available for the topics mentioned in the syllabus?

Respondent	04	Percentage
Poor	0	0
Fair	01	25%
Average	01	25%
Good	02	50%
Excellent	0	0

9. The evaluation methods mentioned in the syllabus are sufficient for providing proper assessment?

Respondent	04	Percentage
Poor	0	0
Fair	0	0
Average	01	25%
Good	03	75%

Excellent	0	0

10. The syllabus is :

:

11. Learning value (in terms of skills, concepts, knowledge, analytical abilities or broadening perspectives)

Respondent	04	Percentage
Poor	0	0
Fair	0	0
Average	01	25%
Good	03	75%
Excellent	0	0

12. Applicability/relevance to real life situations

Respondent	04	Percentage
Poor	0	0
Fair	0	0
Average	02	50%
Good	02	50%
Excellent	0	0

13. Depth of the course content:

Respondent	04	Percentage
Poor	0	0
Fair	0	0
Average	02	50%
Good	02	50%
Excellent	0	0

14. Extent of the coverage of course :

Respondent	04	Percentage

Poor	0	0
Fair	0	0
Average	01	25%
Good	02	50%
Excellent	01	25%

15. Relevance/learning value of Practical's/ project/report :

Respondent	04	Percentage
Poor	0	0
Fair	0	0
Average	01	25%
Good	03	75%
Excellent	0	0

16. Overall Rating :

Respondent	04	Percentage
Poor	0	0
Fair	0	0
Average	01	25%
Good	03	75%
Excellent	0	0

### Department : PG PSYCHOLOGY

5. Do you feel that the syllabus is defined in a way to clarify your teaching goals and what you expect your students to learn?

Respondent	03	Percentage
Poor	0	0
Fair	0	0
Average	03	100%

Good	0	0
Excellent	0	0

6. Is your syllabus sufficient to bridge the gap between industry standards /current global scenarios and academics?

Respondent	03	Percentage
Poor	02	67%
Fair	01	33%
Average	0	0
Good	0	0
Excellent	0	0

7. Is the timely coverage of syllabus possible in the mentioned number of hours?

Respondent	03	Percentage
Poor	0	0
Fair	0	0
Average	0	0
Good	03	100%
Excellent	0	0

8. Sufficient reference material and books are available for the topics mentioned in the syllabus?

Respondent	03	Percentage
Poor	03	100%
Fair	0	0
Average	0	0
Good	0	0
Excellent	0	0

9. The evaluation methods mentioned in the syllabus are sufficient for providing proper assessment?

Respondent	03	Percentage
Poor	0	0
Fair	0	0
Average	03	100%
Good	0	0
Excellent	0	0

10. The syllabus is :

Respondent	03	Percentage
Challenging	0	0
Adequate	0	0
Inadequate	0	0
Dull	03	100%
Irrelevant	0	0

11. Learning value (in terms of skills, concepts, knowledge, analytical abilities or broadening perspectives)

Respondent	03	Percentage
Poor	0	0
Fair	03	100%
Average	0	0
Good	0	0
Excellent	0	0

12. Applicability/relevance to real life situations :

Respondent	03	Percentage
Poor	0	0
Fair	03	100%
Average	0	0
Good	0	0

Excellent	0	0

13. Depth of the course content :

Respondent	03	Percentage
Poor	0	0
Fair	0	0
Average	03	100%
Good	0	0
Excellent	0	0

14. Extent of the coverage of course :

Respondent	03	Percentage
Poor	0	0
Fair	0	0
Average	03	100%
Good	0	0
Excellent	0	0

15. Relevance/learning value of Practical's/ project/report :

Respondent	03	Percentage
Poor	0	0
Fair	0	0
Average	03	100%
Good	0	0
Excellent	0	0

16. Overall Rating :

Respondent	03	Percentage
Poor	0	0
Fair	03	100%
Average	0	0

Good	0	0
Excellent	0	0

### Department : PG ECONOMICS

5. Do you feel that the syllabus is defined in a way to clarify your teaching goals and what you expect your students to learn?

Respondent	03	Percentage
Poor	0	0
Fair	0	0
Average	02	67%
Good	01	33%
Excellent	0	0

6. Is your syllabus sufficient to bridge the gap between industry standards /current global scenarios and academics?

Respondent	03	Percentage
Poor	0	0
Fair	01	33%

Respo	ondent	03		Perce	entage	]
Chall	enging	0		0		
Adeq	uate	02		67%		
Inade	quate	01		33%		
Dull		0		0		
Irrele	vant	0		0		
	Averag	ge	0	2	67%	
	Good		0		0	
	Excell	ent	0		0	

7. Is the timely coverage of syllabus possible in the mentioned number of hours?

Respondent	03	Percentage
Poor	0	0
Fair	0	0
Average	03	100%
Good	0	0
Excellent	0	0

8. Sufficient reference material and books are available for the topics mentioned in the syllabus?

Respondent	03	Percentage
Poor	01	33%
Fair	02	67%
Average	0	0
Good	0	0
Excellent	0	0

9. The evaluation methods mentioned in the syllabus are sufficient for providing proper assessment?

Respondent	03	Percentage
Poor	0	0
Fair	0	0
Average	03	100%
Good	0	0
Excellent	0	0

10. The syllabus is :

11. Learning value (in terms of skills, concepts, knowledge, analytical abilities or broadening perspectives)

Respondent	03	Percentage

Poor	0	0
Fair	0	0
Average	02	67%
Good	01	33%
Excellent	0	0

12. Applicability/relevance to real life situations

Respondent	03	Percentage
Poor	0	0
Fair	0	0
Average	03	100%
Good	0	0
Excellent	0	0

13. Depth of the course content :

:

Respondent	03	Percentage
Poor	0	0
Fair	0	0
Average	01	33%
Good	02	67%
Excellent	0	0

14. Extent of the coverage of course :

Respondent	03	Percentage
Poor	0	0
Fair	0	0
Average	01	33%
Good	02	67%
Excellent	0	0

15. Relevance/learning value of Practical's/ project/report :

Respondent	03	Percentage
Poor	0	0
Fair	0	0
Average	01	33%
Good	02	67%
Excellent	0	0

16. Overall Rating :

Respondent	03	Percentage
Poor	0	0
Fair	0	0
Average	02	67%
Good	01	33%
Excellent	0	0

### Department : PG BIO-TECHNOLOGY

5. Do you feel that the syllabus is defined in a way to clarify your teaching goals and what you expect your students to learn?

Respondent	04	Percentage
Poor	0	0
Fair	0	0
Average	0	0
Good	04	100%
Excellent	0	0

6. Is your syllabus sufficient to bridge the gap between industry standards /current global scenarios and academics?

	Re	spondent	04	Percentage
	Po	or	0	0
	Fai	r	0	0
	Av	erage	02	50%
	Go	od	02	50%
Responde	ent	04	Percenta	age
Challeng	ing	0	0	
Adequate	;	03	75%	
Inadequa	te	01	25%	
Dull		0	0	
Irrelevant	t	0	0	
	Ex	cellent	0	0

7. Is the timely coverage of syllabus possible in the mentioned number of hours?

Respondent	04	Percentage
Poor	0	0
Fair	0	0
Average	01	25%
Good	03	75%
Excellent	0	0

8. Sufficient reference material and books are available for the topics mentioned in the syllabus?

Respondent	04	Percentage
Poor	0	0
Fair	0	0
Average	0	0

Good	04	100%
Excellent	0	0

9. The evaluation methods mentioned in the syllabus are sufficient for providing proper assessment?

Respondent	04	Percentage
Poor	0	0
Fair	0	0
Average	02	50%
Good	02	50%
Excellent	0	0

10. The syllabus is :

11. Learning value (in terms of skills, concepts, knowledge, analytical abilities or broadening perspectives)

Respondent	04	Percentage
Poor	0	0
Fair	0	0
Average	0	0
Good	04	100%
Excellent	0	0

12. Applicability/relevance to real life situations	3
:	

Respondent	04	Percentage
Poor	0	0
Fair	0	0

Revised Guidelines of IQAC and submission of AQAR

Average	01	25%
Good	03	75%
Excellent	0	0

13. Depth of the course content :

Respondent	04	Percentage
Poor	0	0
Fair	0	0
Average	01	25%
Good	03	75%
Excellent	0	0

14. Extent of the coverage of course :

Respondent	04	Percentage
Poor	0	0
Fair	0	0
Average	0	0
Good	04	100%
Excellent	0	0

15. Relevance/learning value of Practical's/ project/report :

Respondent	04	Percentage
Poor	0	0
Fair	0	0
Average	0	0
Good	04	100%
Excellent	0	0

16. Overall Rating :

Respondent	04	Percentage
Poor	0	0

Fair	0	0
Average	0	0
Good	04	100%
Excellent	0	0

### Department : PG ENGLISH

5. Do you feel that the syllabus is defined in a way to clarify your teaching goals and what you expect your students to learn?

Respondent	03	Percentage
Poor	01	33%
Fair	0	0
Average	01	33%
Good	01	34%
Excellent	0	0

6. Is your syllabus sufficient to bridge the gap between industry standards /current global scenarios and academics?

Respondent	03	Percentage
Poor	0	0
Fair	02	67%
Average	0	0
Good	01	33%
Excellent	0	0

7. Is the timely coverage of syllabus possible in the mentioned number of hours?

Respondent	03	Percentage
Poor	0	0
Fair	01	33%

Average	01	33%
Good	01	34%
Excellent	0	0

8. Sufficient reference material and books are available for the topics mentioned in the syllabus?

Respondent	03	Percentage
Poor	01	33%
Fair	01	33%
Average	0	0
Good	01	34%
Excellent	0	0

9. The evaluation methods mentioned in the syllabus are sufficient for providing proper assessment?

Respondent	03	Percentage
Poor	0	0
Fair	0	0
Average	02	67%
Good	01	33%
Excellent	0	0

10. The syllabus is :

Poor	0	0
Fair	01	33%
Average	01	33%
Good	01	33%
Excellent	0	0

12. Applicability/relevance to real life situations:

Respondent	03	Percentage
Poor	0	0
Fair	0	0
Average	0	0
Good	03	100%
Excellent	0	0

13. Depth of the course content :

Respondent	03	Percentage
Poor	0	0
Fair	0	0
Average	01	33%
Good	02	67%
Excellent	0	0

14. Extent of the coverage of course :

Respondent	03	Percentage
Challenging	0	0
Adequate	03	100%
Inadequate	0	0
Dull	0	0
Irrelevant	0	0
Respondent	03	Percentage

11. Learning value (in terms of skills, concepts, knowledge, analytical abilities or broadening perspectives)

Respondent 03 Percentage

Poor	0	0
Fair	01	33%
Average	01	33%
Good	01	33%
Excellent	0	0

15. Relevance/learning value of Practical's/ project/report :

Respondent	03	Percentage
Poor	0	0
Fair	0	0
Average	01	33%
Good	02	67%
Excellent	0	0

16. Overall Rating :

Respondent	03	Percentage
Poor	0	0
Fair	0	0
Average	01	33%
Good	02	67%
Excellent	0	0

# Department : PG MASTER OF COMMERCE

5. Do you feel that the syllabus is defined in a way to clarify your teaching goals and what you expect your students to learn?

Respondent	07	Percentage
Poor	0	0
Fair	01	14%

Average	03	43%
Good	03	43%
Excellent	0	0

6. Is your syllabus sufficient to bridge the gap between industry standards /current global scenarios and academics?

Respondent	07	Percentage
Poor	02	28%
Fair	02	28%
Average	03	43%
Good	0	0
Excellent	0	0

7. Is the timely coverage of syllabus possible in the mentioned number of hours?

Respondent	07	Percentage
Poor	0	0
Fair	0	0
Average	02	28%
Good	04	57%
Excellent	01	14%

8. Sufficient reference material and books are available for the topics mentioned in the syllabus?

Respondent	07	Percentage
Poor	02	28%
Fair	02	28%
Average	02	28%
Good	01	14%
Excellent	0	0

9. The evaluation methods mentioned in the syllabus are sufficient for providing proper assessment?

Respondent	07	Percentage
Poor	01	14%
Fair	02	28%
Average	03	43%
Good	01	14%
Excellent	0	0

10. The syllabus is :

:

11. Learning value (in terms of skills, concepts, knowledge, analytical abilities or broadening perspectives)

Respondent	07	Percentage
Poor	01	14%
Fair	03	43%
Average	03	43%
Good	0	0
Excellent	0	0

12. Applicability/relevance to real life situations

Respondent	07	Percentage
Poor	02	28%
Fair	01	14%
Average	04	57%
Good	0	0
Excellent	0	0

13. Depth of the course content :

Respondent	07	Percentage
Poor	01	14%
Fair	01	14%
Average	05	71%
Good	0	0
Excellent	0	0

14. Extent of the coverage of course :

Respondent	07	Percentage
Challenging	0	0
Adequate	04	57%
Inadequate	02	28%
Dull	01	14%
Irrelevant	0	0
Respondent	07	Percentage
Poor	0	0
Fair	03	43%
Average	02	28%
Good	02	28%
Excellent	0	0

15. Relevance/learning value of Practical's/ project/report :

Respondent	07	Percentage
Poor	0	0
Fair	02	28%
Average	04	57%
Good	01	14%

Excellent 0	0

16. Overall Rating :

Respondent	07	Percentage
Poor	0	0
Fair	01	14%
Average	05	71%
Good	01	14%

Responder	nt 08	Percentage
Poor	0	0
Fair	0	0
Average	04	50%
Good	03	37%
Excellent	01	12%
	Excellen	t 0 0

### Department : PG CHEMISTRY

5. Do you feel that the syllabus is defined in a way to clarify your teaching goals and what you expect your students to learn?

6. Is your syllabus sufficient to bridge the gap between industry standards /current global scenarios and academics?

Respondent	08	Percentage
Poor	0	0

Fair	0	0
Average	05	62%
Good	03	37%
Excellent	0	0

7. Is the timely coverage of syllabus possible in the mentioned number of hours?

Respondent	08	Percentage
Poor	0	0
Fair	03	37%
Average	01	12%
Good	04	50%
Excellent	0	0

8. Sufficient reference material and books are available for the topics mentioned in the syllabus?

Respondent	08	Percentage
Poor	01	12%
Fair	0	0
Average	04	50%
Good	03	37%
Excellent	0	0

9. The evaluation methods mentioned in the syllabus are sufficient for providing proper assessment?

Respondent	08	Percentage
Poor	0	0
Fair	01	12%
Average	02	25%
Good	05	62%

Excellent	0	0

10. The syllabus is :

11. Learning value (in terms of skills, concepts, knowledge, analytical abilities or broadening perspectives)

Respondent	08	Percentage
Poor	0	0
Fair	0	0
Average	05	62%
Good	03	37%
Excellent	0	0

12. Applicability/relevance to real life situations :

Respondent	08	Percentage
Poor	0	0
Fair	01	12%
Average	06	75%
Good	01	12%
Excellent	0	0

13. Depth of the course content :

Respondent	08	Percentage
Poor	0	0
Fair	01	12%
Average	01	12%
Good	05	62%
Excellent	01	12%

14. Extent of the coverage of course :

Respondent	08	Percentage
Challenging	01	12%
Adequate	04	50%
Inadequate	02	25%
Dull	01	12%
Irrelevant	0	0
Respondent	08	Percentage
Respondent Poor	08 0	Percentage 0
-		
Poor	0	0
Poor Fair	0	0

15. Relevance/learning value of Practical's/ project/report :

Respondent	08	Percentage
Poor	0	0
Fair	0	0
Average	02	25%
Good	06	75%
Excellent	0	0

# 16. Overall Rating :

Respondent	08	Percentage
Poor	0	0
Fair	0	0
Average	04	50%
Good	04	50%

Excellent	0	0

# Department: PG MASTER OF SOCIAL WORK (MSW)

5. Do you feel that the syllabus is defined in a way to clarify your teaching goals and what you expect your students to learn?

Respondent	06	Percentage
Poor	0	0
Fair	01	17%
Average	04	67%
Good	01	17%
Excellent	0	0

6. Is your syllabus sufficient to bridge the gap between industry standards /current global scenarios and academics?

Respondent	06	Percentage
Poor	0	0
Fair	0	0

Resp	ondent	06		Perc	entage
Chal	lenging	0		0	
Adeo	quate	04		67%	)
Inad	equate	02		33%	)
Dull		0		0	
Irrele	evant	0		0	
L	Averag	e	06		100%
	Good		0		0
	Excelle	nt	0		0

7. Is the timely coverage of syllabus possible in the mentioned number of hours?

Respondent	06	Percentage
Poor	01	17%
Fair	02	33%
Average	02	33%
Good	01	17%
Excellent	0	0

8. Sufficient reference material and books are available for the topics mentioned in the syllabus?

Respondent	06	Percentage
Poor	02	33%
Fair	01	17%
Average	01	17%
Good	01	17%
Excellent	01	17%

9. The evaluation methods mentioned in the syllabus are sufficient for providing proper assessment?

Respondent	06	Percentage
Poor	01	17%
Fair	01	17%
Average	03	50%
Good	01	17%
Excellent	0	0

10. The syllabus is :

11. Learning value (in terms of skills, concepts, knowledge, analytical abilities or broadening perspectives)

Respondent	06	Percentage

Poor	0	0
Fair	0	0
Average	05	83%
Good	01	17%
Excellent	0	0

12. Applicability/relevance to real life situations

Respondent	06	Percentage
Poor	0	0
Fair	01	17%
Average	05	83%
Good	0	0
Excellent	0	0

13. Depth of the course content :

:

Respondent	06	Percentage
Poor	0	0
Fair	02	33%
Average	04	67%
Good	0	0
Excellent	0	0

14. Extent of the coverage of course :

Respondent	06	Percentage
Poor	0	0
Fair	0	0
Average	06	100%
Good	0	0
Excellent	0	0

15. Relevance/learning value of Practical's/ project/report :

Respondent	06	Percentage
Poor	0	0
Fair	0	0
Average	03	50%
Good	03	50%
Excellent	0	0

16. Overall Rating :

Respondent	06	Percentage
Poor	0	0
Fair	0	0
Average	05	83%
Good	01	17%
Excellent	0	0

## Department : PG PHYSICS

5. Do you feel that the syllabus is defined in a way to clarify your teaching goals and what you expect your students to learn?

Respondent	05	Percentage
Poor	0	0
Fair	0	0
Average	04	80%
Good	01	20%
Excellent	0	0

6. Is your syllabus sufficient to bridge the gap between industry standards /current global scenarios and academics?

Respondent	05	Percentage
Poor	01	20%

Fair	0	0
Average	03	60%
Good	01	20%
Excellent	0	0

7. Is the timely coverage of syllabus possible in the mentioned number of hours?

Respondent	05	Percentage
Poor	0	0
Fair	01	20%
Average	01	20%
Good	02	40%
Excellent	01	20%

8. Sufficient reference material and books are available for the topics mentioned in the syllabus?

Respondent	05	Percentage
Poor	01	20%
Fair	0	0
Average	01	20%
Good	03	60%
Excellent	0	0

9. The evaluation methods mentioned in the syllabus are sufficient for providing proper assessment?

Respondent	05	Percentage
Poor	0	0
Fair	0	0
Average	03	60%
Good	02	40%

Excellent	0	0

10. The syllabus is :

	Respondent	05	Percentage
	Challenging	0	0
	Adequate	05	100%
1.1	Inadequate	0	0
11.	D 11	0	0
Learning	Dull	0	0
value (in	Irrelevant	0	0
terms of	in oic vant	Ŭ	v
terms of			
		-	

skills, concepts, knowledge, analytical abilities or broadening perspectives)

Respondent	05	Percentage
Poor	0	0
Fair	01	20%
Average	03	60%
Good	01	20%
Excellent	0	0

12. Applicability/relevance to real life situations :

Respondent	05	Percentage
Poor	0	0
Fair	01	20%
Average	04	80%
Good	0	0
Excellent	0	0

13. Depth of the course content :

Respondent	05	Percentage
Poor	0	0
Fair	0	0

Average	03	60%
Good	02	40%
Excellent	0	0

14. Extent of the coverage of course :

Respondent	05	Percentage
Poor	0	0
Fair	0	0
Average	02	40%
Good	03	60%
Excellent	0	0

15. Relevance/learning value of Practical's/ project/report :

Respondent	05	Percentage
Poor	0	0
Fair	0	0
Average	03	60%
Good	02	40%
Excellent	0	0

16. Overall Rating :

Respondent	0	Percentage
Poor	0	0
Fair	0	0
Average	03	60%
Good	02	40%
Excellent	0	0

Department : PG MASTER OF COMMERCE (HRD) 5. Do you feel that the syllabus is defined in a way to clarify your teaching goals and what you expect your students to learn?

Respondent	04	Percentage
Poor	0	0
Fair	01	25%
Average	0	0
Good	03	75%
Excellent	0	0

6. Is your syllabus sufficient to bridge the gap between industry standards /current global scenarios and academics?

Respondent	04	Percentage
Poor	0	0
Fair	01	25%
Average	0	0
Good	03	75%
Excellent	0	0

7. Is the timely coverage of syllabus possible in the mentioned number of hours?

Respondent	04	Percentage
Poor	0	0
Fair	02	50%
Average	0	0
Good	02	50%
Excellent	0	0

8. Sufficient reference material and books are available for the topics mentioned in the syllabus?

Respondent	04	Percentage

Poor	01	25%
Fair	0	0
Average	01	25%
Good	02	50%
Excellent	0	0

9. The evaluation methods mentioned in the syllabus are sufficient for providing proper assessment?

Respondent	04	Percentage
Poor	0	0
Fair	01	25%
Average	01	25%
Good	02	50%
Excellent	0	0

10. The syllabus is :

11. Learning value (in terms of skills, concepts, knowledge, analytical abilities or broadening perspectives)

	1	
Respondent	04	Percentage
Poor	0	0
Fair	03	75%
Average	0	0
Good	01	25%
Excellent	0	0

12. Applicability/relevance to real life situations :

Respondent	04	Percentage
Poor	0	0
Fair	01	25%
Average	03	75%
Good	0	0
Excellent	0	0

13. Depth of the course content :

Respondent	04	Percentage
Poor	0	0
Fair	0	0
Average	01	25%
Good	03	75%
Excellent	0	0

14. Exte

Extent			-
of the	Respondent	04	Percentage
covera	Challenging	0	0
ge of			
course	Adequate	02	50%
:			
	Inadequate	02	50%
	Dull	0	0
	Irrelevant	0	0
	Respondent	04	Percentage
	Poor	0	0
	Fair	0	0
	Average	01	25%
	Good	03	75%
	Excellent	0	0

15. Relevance/learning value of Practical's/ project/report :

Respondent	04	Percentage
Poor	0	0
Fair	0	0
Average	01	25%
Good	02	50%
Excellent	01	25%

16. Overall Rating :

Respondent	04	Percentage
Poor	0	0
Fair	0	0
Average	01	25%
Good	03	75%
Excellent	0	0

## Department : PG STATISTICS

5. Do you feel that the syllabus is defined in a way to clarify your teaching goals and what you expect your students to learn?

Respondent	02	Percentage
Poor	0	0
Fair	0	0
Average	02	100%
Good	0	0
Excellent	0	0

6. Is your syllabus sufficient to bridge the gap between industry standards /current global scenarios and academics?

Respondent	02	Percentage
Poor	0	0

Fair	01	50%
Average	0	0
Good	01	50%
Excellent	0	0

7. Is the timely coverage of syllabus possible in
the mentioned number of hours?

		-
Respondent	02	Percentage
Poor	01	50%
Fair	0	0
Average	01	50%
Good	0	0
Excellent	0	0

8. Sufficient reference material and books are available for the topics mentioned in the syllabus?

Respondent	02	Percentage
Poor	02	100%
Fair	0	0
Average	0	0
Good	0	0
Excellent	0	0

9. The evaluation methods mentioned in the syllabus are sufficient for providing proper assessment?

Respondent	02	Percentage
Poor	0	0
Fair	0	0
Average	01	50%
Good	01	50%
Excellent	0	0

10. The syllabus is :

11. Learning value (in terms of skills, concepts, knowledge, analytical abilities or broadening perspectives)

Respondent	02	Percentage
Poor	0	0
Fair	0	0
Average	01	50%
Good	01	50%
Excellent	0	0

12. Applicability/relevance to real life situations :

Respondent	02	Percentage
Poor	0	0
Fair	0	0
Average	01	50%
Good	01	50%
Excellent	0	0

13. Depth of the course content :

Respondent	02	Percentage
Poor	0	0
Fair	01	50%
Average	0	0
Good	01	50%
Excellent	0	0

14. Ext

Extent of the	Respondent	02	Percentage
covera ge of	Challenging	0	0
course :	Adequate	02	100%
	Inadequate	0	0
	Dull	0	0
	Irrelevant	0	0
	Respondent	02	Percentage
	Poor	0	0
	Fair	0	0
	Average	01	50%
	Good	01	50%
	Excellent	0	0

15. Relevance/learning value of Pragtical's/ project/report :

Respondent	02	Percentage
Poor	0	0
Fair	0	0
Average	01	50%
Good	01	50%
Excellent	0	0

# 16. Overall Rating :

Respondent	02	Percentage
Poor	0	0
Fair	01	50%
Average	0	0
Good	01	50%
Excellent	0	0

# Annexure – III

# **College Calendar**

# ALVA'S COLLEGE

## MOODBIDRI

## COLLEGE CALENDAR 2017-18

The following is the academic calendar for the year 2017-18 in respect of B.A/B.Sc./B.Com/BSW/BCA/BHRD/BFND/BHS/BBM degree courses, is hereby notified.

SL.NO	ACTIVITIES	DATE
1	Commencement of I III & V Semester Classes	19.06.2017
2	Alva's Pragathi	June 17-18, 2017
3	Last date for admission to 1 <sup>st</sup> semester (without penal charges)	15.7.2017
4	Last date for admission with penal chargers	29.7.2017
5	Last date for admission on transfer from college to college	29.7.2016
6	Commencement of Internal Examination	5.8.2017, 9.9.2017
7	NSS/NCC/Sports activities	Aug/Sept. 2017
8	Submission of Magazine for best Magazine competition	03.10.2017
9	End of I, III and V Semester classes	07.10.2017
10	Last date for receiving annual fee (Affiliation)	28.10.2017
11	Vacation	08.10.2017 to 19.11.2017
12	Commencement of I,III and V semester Examination	16.10.2017
13	Commencement of II, IV & VI semester classes	20.11.2017
14	University Level Sports meet	August 2017
15	NSS Annual Camp	Oct-Nov, 2017
16	Talents Day	No talents day
17	Alumni meet	23.04.2018
18	Sport Day	25.1.2018
19	Fancy Dress	24.1.2018
20	College Day	13.3.2018

21	Parent Teacher Meeting	Feb 2018 onwards
22	Internal Examination	29.01.2018, 5.3.2018
23	Farewell	13.03.2018
24	Literary Competition	02.1.2018 onwards
25	Photo Function	16-03-2018
26	NCC Special Camp	29.05.2018-07.06.2018
27	National Integration	12.12.2018-23.12.2017

Certificate courses – Every week two hour for each course (40 Hour Syllabus)

Forum activities every week – Saturday (Two hours)

Dullers coaching - Every day 3.30-5.00 pm

Add on courses - Every day 3.30-5.00pm, Saturday 2.30-5.30 and Sunday 9am -1.30pm

Academic Council meeting (HOD's) of UG and PG courses- Start and end of each semester

General Staff meeting – Twice in a semester

Meeting of PG Coordinators – Every month

Meeting of Research and Publication Committee - Twice in a semester

Meeting of Expert committees for each PG departments – Once in a semester

IQAC meeting – 4 times in academic year

Student's Council meeting – Twice in a semester

Feed back by students- End of each semester